The Crafter panel van Brochure

ANIFITTE BEERE BEERE



Crafter

Ciato =

94

Commercial Vehicles

Ready for the toughest jobs.

🕞 Test drive

- Robust design, technologies and driver assistance systems.

Find a Tour Centre

- More practical, economical, and innovative than ever before.
- Outstanding in its class.

The perfect workplace.

- Available with an ergoComfort/ergoActive suspension seat*
- A variety of storage solutions with a wide range of different ports and connections
- Available with a heated leather multi-function steering wheel*
- Available with a 230V socket (300w)*

Excellent loadability.

- High load compartment of up to 2,196mm
- Wide side sliding door with an opening width of 1,311mm
- LED load compartment lighting*
- 100mm lower loading sill²
- Up to 18.4m load volume¹

A choice of drive systems.

- Front wheel drive delivers the highest possible load compartment
- The first van to offer an 8-speed automatic gearbox with a choice of front wheel, rear wheel and 4MOTION all-wheel drive

Value for money.

- High residual value
- Low fuel consumption
- Low maintenance costs

Superb connectivity.

 Telematics preparation including FMS 3.0 compatibility*
 Customer-specific function control unit (for special bodies and conversions)*
 Car-Net mobile online services*

Load securing options.

- Available with an optional universal floor*
- Load compartment designed for the addition
- of flexible shelving systems
- Interior roof rack*
- Up to 14 load-lashing rings


Numerous driver assistance and safety systems.

- The first with City Emergency Braking and Automatic Post-Collision Braking as standard
- Electromechanical Servotronic steering as standard
- Side protection*
- Lane Keeping Assist*
- Rear Traffic Alert*
- Trailer Assist*
- Park Assist*
- LED headlights*

* Available as an option. 1 Will be introduced at a later date. 2 Figure applies to the Crafter panel van with front wheel drive, compared to rear wheel drive and 4MOTION all-wheel drive. Illustration includes options at extra charge. Please contact your local Volkswagen Commercial Vehicles Van Centre for details of the standard equipment and optional extras available.



Contents















Crafted by you. Engineered by us.

Find a Tour Centre Test drive

Offers & Finance



Interior

Build your ov



More practical, economical and innovative than ever before. The Crafter panel van is a commercial vehicle like no other. Designed by our customers for our customers. Built from the ground up, using 100%
Volkswagen DNA as a cost-effective, transport-oriented solution to meet the demands of a diverse range of businesses. The Crafter panel van represents state-of-the-art manufacturing, with the sole aim of making it the best commercial vehicle in its class.

Illustration includes options at extra charge. Please contact your local Volkswagen Commercial Vehicles Van Centre for details of the standard equipment and optional extras available

Exterior

or

Drive systems

Assistance Crafter systems panel van Crafter Bodies Business Pack & Conversions

Equipment Mode

Crafter

Model variants

Infotainment & connectivity

Paint &

upholstery

Technical Price list information

Accessories

Finance, insurance, servicing & warranties

Finance

options

The perfect workplace. Delivering storage, comfort and technology.

D)

- -1

81

Test drive

Storage and carrying compartments.

н

Find a Tour Centre

Build your own

- A Practical open storage compartments, consisting of three separate spaces
- B Multiple sturdy cup holders

В

- Largest glovebox in its class D Lower dashboard tray with space
- for longer items
- E Storage in the doors for 1.5 litre bottles, folders and much more. Optional above-cab storage

Ports and connections.

- F Standard USB port for charging mobile devices
- G Standard Bluetooth® connection for mobile phones in conjunction with all radio and navigation devices
- H Multiple 12V sockets. Optional 230V socket for charging tool batteries and laptops (not shown)

Comfort.

Optional heated leather multi-function steering wheel Narrow 'A' pillars for improved all-round vision

Interior

Illustration includes options at extra charge. contact your local Volkswagen Commercial Vehicles Van Centre for details of the standard equipment and optional extras available. Please

Exterior

Assistance Crafter systems panel van **Business Pack**

Crafter Bodies

& Conversions

Equipment

· · · · · · · · · · · · · · ·

H

Model variants upholstery

Paint &

Е

D

С

Accessories

В

E

Finance, Finance options insurance, servicing & warranties



The ergoComfort suspension seat.

- A Suspension seat with weight adjustment
- B Longitudinal seat adjustment
- C Seat height adjustment
- D Seat depth adjustment
- E Seat tilt adjustment
- F Backrest adjustment
- G Electric 4-way lumbar support

Interior

- H Headrest adjustment
- I Armrest adjustment

The ergoActive suspension seat.

J Seat massage function*

* This feature is in addition to the standard features of the ergoComfort seat.

Exterior

Drive systems

Assistance Crafter systems panel van

Α

Business Pack

Crafter Bodies

& Conversions

с

в

Equipment Model variants

ants Paint & upholstery

Infotainment T & connectivity inf

Technical Price list information

Accessories

Finance, insurance, servicing & warranties

Finance

options

The ergoComfort suspension seats. Adjustable for a more comfortable driving position.

The optional ergoComfort and ergoActive suspension seats with 20-way adjustment are designed to deliver optimum comfort through the reduction of road-related jolts. The combination of electric and manual adjustment allows the driver to select their preferred seating position. In addition, should you desire, the massage function is also available for the ergoActive suspension seat only.







< 👚 >

A wide range of drive systems.

The Crafter panel van – available with an 8-speed automatic gearbox and a choice of three different drive systems. The 8-speed automatic transmission is the only one in its class that can be combined with three different drive systems. It has been specially calibrated for the Crafter panel van's specific driving characteristics, enabling both comfortable and consumption-optimised handling.



Illustrations may include options at extra charge. Please contact your local Volkswagen Commercial Vehicles Van Centre for details of the standard equipment and optional extras available.

| Exterior | Interior | Drive systems | Assistance systems | Crafter panel van | Crafter Bodies & Conversions | Business Pack | Equipment | Model variants | Paint & upholstery | Infotainment & connectivity | Technical information | Price list | Accessories | Finance options | Finance, insurance, servicing & warranties |
|----------|----------|---------------|-----------------------|----------------------|---------------------------------|---------------|-----------|----------------|-----------------------|--------------------------------|--------------------------|------------|-------------|--------------------|---|
|----------|----------|---------------|-----------------------|----------------------|---------------------------------|---------------|-----------|----------------|-----------------------|--------------------------------|--------------------------|------------|-------------|--------------------|---|




P....

State-of-the-art driver assistance and safety systems.

Watch video > Front Assist with City Emergency Braking System.

Front Assist with City Emergency Braking System. Standard across the Crafter panel van range, this detects critical distances, warns of hazardous situations and when necessary, triggers emergency braking.1



← Crosswind Assist. As part of the Electronic Stabilisation Programme (ESP), Crosswind Assist applies adaptive braking intervention when the vehicle encounters a strong crosswind. Standard on Crafter panel vans.

1 For panel van and closed bodies only.

Illustrations may include options at extra charge. Please contact your local Volkswagen Commercial Vehicles Van Centre for details of the standard equipment and optional extras available.

Price list

| E | xt | eı | ſ | 0 | r | | | |
|---|----|----|---|---|---|--|--|--|
| | | | | | | | | |

Interior Drive systems

. . . .

Crafter **Crafter Bodies** panel van & Conversions

Business Pack

Equipment

Model variants

Paint & Infotainment upholstery & connectivity

Technical information Accessories Finance

Finance. insurance, servicing & warranties

options



Assistance systems to help keep you one step ahead.



Automatic Post-Collision Braking System. Fitted as standard, the Automatic Post-Collision Braking System triggers braking after a collision, with the aim of preventing secondary collisions.

 $\mathbf{P}_{\underline{M}\underline{\Lambda}}$ Side protection.

Available as an option, Side protection monitors the vehicle's sides and alerts you with visual and audible warnings if you're getting too close to other vehicles, pillars, walls or pedestrians.

Pop Trailer Assist. Available as an option, Trailer Assist automatically manoeuvres the vehicle, if fitted with a trailer, during parallel and reverse parking.

Adaptive Cruise Control (ACC).

Available as an option on Trendline only, ACC uses a front radar to measure the distance (up to 120 metres) and speed relative to vehicles driving ahead. It automatically regulates the pre-set distance. ACC also includes the Front Assist with City Emergency Braking System. This detects critical distances, warns of hazardous situations and when necessary, a speed of up to 18mph triggers emergency braking.

Illustrations may include options at extra charge. Please contact your local Volkswagen Commercial Vehicles Van Centre for details of the standard equipment and optional extras available.

| Exterior | Interior | Drive systems | Assistance systems | Crafter panel van | Crafter Bodies & Conversions | Business Pack | Equipment | Model variants | Paint & upholstery | Infotainment & connectivity | Price list | Accessories | Finance options | Finance, insurance, servicing & |
|----------|----------|---------------|-----------------------|----------------------|---------------------------------|---------------|-----------|----------------|-----------------------|--------------------------------|------------|-------------|--------------------|---------------------------------------|
| | | | •••• | | | | | | | | | | | warranties |



/ λ Lane Keeping Assist.¹

Available as an option, Lane Keeping Assist countersteers the vehicle if the driver unintentionally drifts from a lane. The system also emits audible and visual warnings via the multi-function display to alert the driver of danger.



Available as an option, Rear Traffic Alert helps by emitting Available as an option, Rear Traffic Alert helps by emitting space an audible warning when reversing out of a parking space if another vehicle is getting too close. If the driver fails to respond, the system intervenes and applies braking to help avoid a collision.





Pork Assist.

This useful option aids positioning into parking spaces. When reverse is engaged, the vehicle assumes control of the steering. All that's required of the driver is operate the clutch, accelerator and brake pedals, whilst keeping a good lookout.

EC^A Light Assist high-beam assistant.

Automatically dips the headlights when it detects oncoming vehicles, or vehicles travelling ahead, to prevent other drivers from becoming dazzled. The system automatically switches on the high-beam headlights when the vehicle is travelling above 37mph in darkness.

1 Within the system's thresholds.

Illustrations may include options at extra charge. Please contact your local Volkswagen Commercial Vehicles Van Centre for details of the standard equipment and optional extras available.

| Exterior | Interior | Drive systems | Assistance systems | Crafter panel van | Crafter Bodies & Conversions | Business Pack | Equipment | Model variants | Paint & upholstery | Infotainment & connectivity | Technical information | Price list | Accessories | Finance options | Finance, insurance, servicing & |
|----------|----------|---------------|-----------------------|----------------------|---------------------------------|---------------|-----------|----------------|-----------------------|--------------------------------|-----------------------|------------|-------------|--------------------|---------------------------------------|
| | | | •••• | | | | | | | | | | | | warranties |

💮 Test drive

rolled

Electromechanical Servotronic steering. Fitted as standard, Electromechanical Servotronic steering provides a speed-sensitive operation with active return. This improves the steering feel around the mid-point, providing improved levels of steering precision.

Electronic Stabilisation Programme (ESP). Electronic Stabilisation Programme (ESP). the vehicle from swerving in critical driving conditions by controlled and targeted intervention in the brakes and engine management system. This helps to maximise directional stability.

Rear-view camera.¹ REAR Simplifies parking by showing a limited view of the area behind the vehicle on the display of the radio or navigation system. Additional guidelines help the driver manoeuvre into the space.

Cruise control. At 18mph and above, the system maintains your chosen preset speed through uphill and downhill inclines. Standard on Trendline and optional on Startline models.

Tyre pressure monitoring system.¹ Displays the current pressure for every tyre and warns of deviations from the set pressure.

Driver Alert System.¹ Uses visual and audible warning signals to recommend that the driver takes a break as soon as it registers driving behaviour that indicates tiredness. Standard on all models.

Road Sign Display.² Detects road signs and informs the driver about the current traffic situation.



Hill Descent Assist.³ Allows you to descen

ng he brakes as necessa

Hill Start Assis prevents the

nclines, making it eas ier to star on Il slopes. Standard on all mode uph

Lane Change Assist - Side Scan.¹ A

Side Scan displays a warning signal on the ex mirror as soon as one of its sensors detects a vehicle in a blind spot during a lane change.

Anti-lock braking system (ABS).¹

Prevents wheels from locking up and, thus, maintains manoeuvrability. Standard on all models.

TC Traction control system (ASR). Prevents wheelspin on poor or unstable surfaces.

Electronic differential lock (EDL).

Distributes the engine torque to the tyres with the greatest traction.

Driver's airbag. 2

Provides the best possible protection in the event of a frontal impact as a standard feature. A side-head airbag is also available as an option.

Seat belt warning.

If their seat belt is not fastened, the seat belt warning reminds the driver to fasten it with a visual warning when the engine is started, and an audible warning after setting off. Standard on all models.



| Exterior | Interior | Drive systems | Assistance systems | Crafter panel van | Crafter Bodies & Conversions | Business Pack | Equipment | Model variants | Paint & upholstery | Infotainment & connectivity | Price list | Accessories | Finance options | Finance, insurance, servicing & warranties |
|----------|----------|---------------|-----------------------|----------------------|---------------------------------|---------------|-----------|----------------|-----------------------|--------------------------------|------------|-------------|--------------------|---|
| | | | | | | | | | | | | | | |

Crafter

011/



The Crafter panel van

The Crafter panel van is distinguished by having even better loadability and load securing than ever before. The dimensions are ideal for transporting Euro pallets and roll containers. The factory-fitted preparation for shelves and cupboards, the optional universal floor and the optional internal roof rack combine to create even greater flexibility in the load compartment.

Starting from E27,220†

Highlights of the Crafter panel van

- Lowest aerodynamic drag in its class
- Largest load compartment height of up to 2,196mm¹
- Largest side loading and opening width of 1,311mm via the sliding door
- 1 Value applies to the Crafter panel van with long wheelbase Maxi, super-high roof and front-wheel drive.
- 2 In comparison to rear-wheel drive and 4MOTION all-wheel drive.

Illustrations may include options at extra charge. Please contact your local Volkswagen Commercial Vehicles Van Centre for details of the standard equipment and optional extras available.





| Exterior | Interior | Drive systems | Assistance systems | Crafter panel van | Crafter Bodies & Conversions | Business Pack | Equipment | Model variants | Paint & upholstery | Infotainment & connectivity | Price list | Accessories | Finance options | Finance, insurance, servicing & warranties |
|----------|----------|---------------|-----------------------|----------------------|---------------------------------|---------------|-----------|----------------|-----------------------|--------------------------------|------------|-------------|--------------------|---|



Test drive

01 Rear wing doors. The two roof-height doors provide an opening angle of 180°. On Trendline models the standard rear wing doors are extended to an increased opening of 270°. The 270° rear wing doors are available as an option on Startline models.

02 Wooden floor.² This 8mm thick wooden floor for the load compartment provides the optimum surface for your cargo to rest on. Robust beechwood ensures outstanding sturdiness and resilience. Standard on Trendline and optional on Startline models.

03 Universal floor.^{1,2} This wooden floor is the ideal basis for retrofitting the shelving and cupboard systems available from a range of manufacturers. Special adapters (A) enable cupboard systems to be easily fastened using the notches. Longitudinal and transverse load-lashing rails (B) are available as an option for the universal floor.

Storage pockets for the rear wing doors (not shown).¹ The removable storage pockets provide a safe and handy storage option for small tools.

Protective grilles for the rear wing doors (not shown).¹ These protect the rear windows against glass breakage and also help to prevent theft.

Up to 14 load-lashing rings (not shown). The Crafter panel van features two additional load-lashing rings on the partition allowing you to securely fasten cargo with tensioning straps and nets. The adjustable load-lashing rings are recessed to lie flush with the floor. To reduce the risk of being a trip hazard, they can also be folded to the sides in the vicinity of the doors.

Preparation for shelving systems (not shown). There are numerous holes for M6 bolts above and below the window area that simplify installation. The holes are spaced 100mm intervals.

Innovative load compartments

- · Preparation for shelving systems
- Available with a sturdy, hard-wearing beechwood floor Standard on Trendline and optional on Startline models
- Up to 14 high-strength, retractable load-lashing rings





1 Optional at extra cost. 2 Will be introduced at a later date. Illustrations may include options at extra charge. Please contact your local Volkswagen Commercial Vehicles Van Centre for details of the standard equipment and optional extras available.

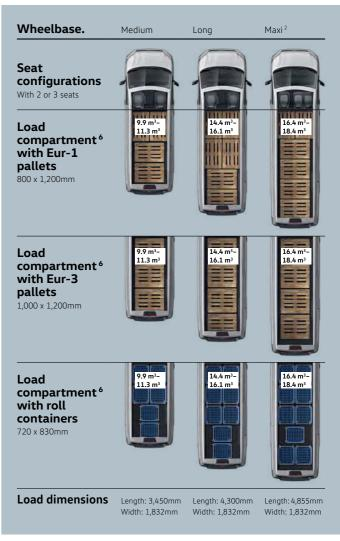
| Exterior | Interior | Drive systems | Assistance systems | Crafter panel van | Crafter Bodies & Conversions | Equipment | Model variants | Paint & upholstery | Infotainment & connectivity | Technical information | Price list | Accessories | Finance options | Finance, insurance, servicing & |
|----------|----------|---------------|-----------------------|----------------------|---------------------------------|-----------|----------------|-----------------------|--------------------------------|-----------------------|------------|-------------|--------------------|---------------------------------------|
| | | | | ••• | | | | | | | | | | warranties |

01



Easy to load. Loads of space.





Side sliding door with 1,311mm opening width. Easy to load and unload with common load carriers such as Euro pallets.

High load compartment with up to 2,196mm.⁴ In conjunction with front wheel drive, the Crafter panel van offers a competitive load height for its class.

100mm lower load sill. Compared to the rear wheel drive and 4MOTION all-wheel drive, the front wheel drive further simplifies loading and unloading thanks to its lower load sill.

Universal floor for fitting third-party storage systems.⁵ The optional wooden floor is the ideal base for fitting your choice of storage system from a range of manufacturers. Special adapters for the notches in the floor deliver the flexibility to add or remove items with ease.

Preparation for shelving systems. Numerous hexagonal holes for M6 screw fittings are located every 100mm within the load area, simplifying the mounting of shelves and storage units.

With front wheel drive, RWD single rear wheel and 4MOTION all-wheel drive.
 Not available with a low roof.
 Not available in conjunction with a super-high roof.
 Figures based on the front wheel drive Crafter panel van long wheelbase Maxi with super-high roof.
 Optional at extra cost.
 Figures are based on low roof to high roof load volumes/load volume for front-wheel drive.
 Illustrations may include options at extra charge.
 Please contact your local Volkswagen Commercial Vehicles Van Centre for details of the standard equipment and optional extras available.

| Exterior | Interior | Drive systems | Assistance systems | Crafter panel van | Crafter Bodies & Conversions | Business Pack | Equipment | Model variants | Paint & upholstery | Infotainment & connectivity | Technical information | Price list | Accessories | Finance options | Finance, insurance, servicing & |
|----------|----------|---------------|-----------------------|----------------------|---------------------------------|---------------|-----------|----------------|-----------------------|--------------------------------|-----------------------|------------|-------------|--------------------|---------------------------------------|
| | | | | ••• | | | | | | | | | | | warranties |



The Crafter panel van. Engineered for you.

The Crafter panel van is the perfect basis for specialist conversion due to its robust design. You can find example bodies here, on the following pages and also at www.volkswagen-vans.co.uk/conversions



Crafter

panel van







01 Mobility van. The particularly low entry height and front wheel drive provide the optimal basis for the conversion of the Crafter panel van into a vehicle for persons with reduced mobility. Useful features include linear lift or rear lowering.

02 Emergency services vehicle. The Crafter panel van's versatility, with three lengths and heights as well as front wheel drive, rear wheel drive and 4MOTION all-wheel drive make it the ideal base vehicle for this specialist application.

03 Mobile breakdown assistance van. The large cargo space in the Crafter panel van with high roof is ideal for expansion as a mobile workshop.

Interior

Drive systems Assistance systems

Crafter Bodies Business Pack & Conversions

Equipment Model variants

riants Paint & upholstery

Infotainment Technical & connectivity information Price list

Accessories

Finance, insurance, servicing & warranties

Finance

options

Upgrade your Crafter panel van with the discounted Business Pack. Now you can drive away in an upgraded Volkswagen Crafter panel van for less.

The Startline and Trendline Crafter panel van Business Pack includes:

- Anti-theft alarm with interior monitoring, backup horn and towing protection
- Climatic air conditioning system
- Overhead storage with two 1-Din slots and reading light
- Parking sensors, front and rear



Finance

options

SAVING UP TO £1,400[†] FOR YOU AND YOUR BUSINESS

Accessories

Volkswagen Commercial Vehicles may change RRPs at any time (this includes where there are government changes in regulation and/or legislation). There may be a delay to any RRP displaying correctly on our materials. Always obtain prices from your chosen authorised Van Centre. † Saving against the cost of purchasing individual items. Image shown is for illustrative purposes only. Vehicle shown is not UK specification.

Price list

| r | r |
|---|---|
|---|---|

Interior

Drive systems Assistance systems

Crafter Crafter Bodies panel van & Conversions **Business Pack**

Equipment

Model variants

Paint & upholstery

Infotainment & connectivity

Technical information

Crafter

Finance insurance, servicing & warranties

Safety and security

Crosswind Assist Driver Alert System

Engine immobiliser

running function

Anti-lock Braking System (ABS)

Electronic Brake Assist (EBA)

Parking brake with hill hold control.

Seat belt warning light for driver

and wash-wipe system

Full size steel spare wheel

Wheels and tyres 16" x 6.5J steel wheels

Tool kit and jack

Automatic hazard lights activation under emergency braking

Electronic Stabilisation Programme (ESP), load adjusting

Front Assist with City Emergency Braking System Halogen main headlights with range control and daytime

Remote central locking with two remote keys

Three-point inertia-reel seatbelts for all seats

205/75 R16 C113/111 low rolling resistance

Windscreen wiper with variable intermittent delay



Crafter panel van Startline

Standard equipment

| Composition Au | udio radio with | USB/iPod | connection a | nd Bluetooth® |
|----------------|-----------------|----------|--------------|---------------|
| p | | | | |

| ab area |
|---|
| Austin fabric seat covers (Anthracite) |
| Dual passenger seat with storage compartment and folding tray n backrest |
| lectromechanical Servotronic steering |
| Rubber floor covering |
| teering wheel with reach and rake adjustment |
| 2V socket |
| Cargo area |
| ull-height steel bulkhead without window |
| Rear wing doors without window |
| wo load-lashing rings on B-pillar |

Exterior

Exterior

| Manually adjustable door mirrors |
|---|
| 180° rear wing doors. (270° hinges on LWB Maxi) |
| 75 litre fuel tank with lockable cap |
| Manual side sliding door passenger's side |
| Black unpainted bumpers |

Additional equipment -Startline 5.0T GVW models

| Exterior | Safety and security | | | |
|--------------------|----------------------------------|--|--|--|
| Double rear wheels | Mandatory speed limiter – 56mph. | | | |
| Rear wheel drive | Smart digital tachograph | | | |

Crafter

panel van

Illustrations includes options at extra charge.

Interior

Upgrade your Crafter Startline panel van with a Business Pack and save £1,400.*

Assistance

systems

* Saving against the cost of purchasing individual items.

Drive systems

| Volkswagen Commercial Vehicles may change RRPs at any time (this includes where there are government changes in regulation and/or legislation). There may be a delay to any RRP displaying correctly on our materials. Always obtain prices from your chosen authorised Van Centre. † Basic RRP excludin | ing VAT. |
|--|----------|
| | |

- Anti-theft alarm with interior monitoring,

- Overhead storage with two 1-Din slots and reading light

Equipment

back-up horn and towing protection

- Climatic air conditioning system

- Parking sensors, front and rear

Business Pack

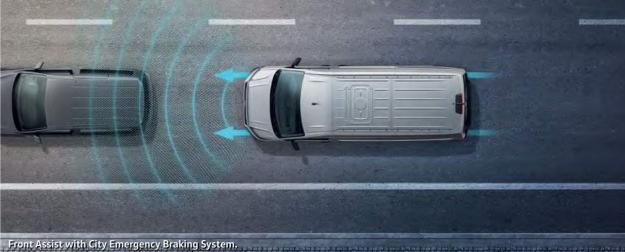
Crafter Bodies

& Conversions









Model variants Paint & Infotainment Technical Price list upholstery & connectivity information

FOR ONLY

£1,320

+ VAT

Find out more

Accessories Finance options

Finance.

insurance, servicing & warranties

details.



< 👚 >

Please

click here

for more details.

Crafter panel van **Trendline**

Starting from **£31,530**[†]

Additional equipment - Trendline

Audio and communications

Composition Colour DAB+ radio with 6.5 inch touch-screen, USB/iPod connection and Bluetooth® App-Connect Cab area Comfort single driver's seat including 2-way lumbar support

Comfort single driver's seat including 2-way lumbar support and armrest Cruise control with speed limiter Electrically adjustable and heated door mirrors Multi-function display Plus Multi-function steering wheel Cargo area Grab handles on rear entry pillars

Exterior

Rear wing doors with 270° hinges

Load floor cover - wooden



Illustrations may include options at extra charge.

* Saving against the cost of purchasing individual items.

Please contact your local Volkswagen Commercial Vehicles Van Centre for details of the standard equipment and optional extras available.

Upgrade your Crafter Trendline panel van with a Business Pack and save £1,400.*

| dline Pack | Anti-theft alarm with interior monitoring, back-up horn and towing protection Climatic air conditioning system Overhead storage with two 1-Din slots and reading light Parking sensors, front and rear | FOR ONLY £1,320 + VAT Find out more | |
|---------------|--|---|--|
| | | | |

| Exterior | Interior | Drive systems | Assistance systems | Crafter panel van | Crafter Bodies & Conversions | | Equipment | Model variants | Paint & upholstery | Infotainment & connectivity | | Price list | Accessories | Finance options | Finance, insurance, servicing & warranties |
|----------|----------|---------------|-----------------------|----------------------|---------------------------------|--|-----------|----------------|-----------------------|--------------------------------|--|------------|-------------|--------------------|---|
|----------|----------|---------------|-----------------------|----------------------|---------------------------------|--|-----------|----------------|-----------------------|--------------------------------|--|------------|-------------|--------------------|---|



The Crafter panel van model variants.

| Pane | el van | | Medium wheel | base | Long v | vheelbase | | Long wheelbas | e Maxi | |
|---------|---|---------------|-----------------------|----------------------|---------------------------------|---------------|-----------|----------------|-----------------------|-------------------------|
| Vehicle | e length | | 5,986mm | | 6,836r | nm | | 7,391mm | | |
| Interio | r length | | 3,450mm | | 4,300r | nm | | 4,855mm | | |
| Vehicle | of (optional) e height ¹ : 2,355m r height ² : 1,726m | | | | | | | | | |
| Vehicle | bof (standard) e height ¹ : 2,590m r height ² : 1,961m | | | | | Ū. | - | | | |
| Vehicle | high roof (option height ¹ : 2,798m r height ² : 2,196m | ım | | | | Ū | | | | 1 c t |
| | - | | | | | | | 101 | Con II | s |
| erior | Interior | Drive systems | Assistance systems | Crafter panel van | Crafter Bodies & Conversions | Business Pack | Equipment | Model variants | Paint & upholstery | Infotainm & connecti |

1 For front-wheel drive, 4MOTION all-wheel drive, and rear-wheel drive with single tyres. Height dimensions to the road have a tolerance of ± 50mm. 2 Interior height for front-wheel drive.

Illustrations may include options at extra charge. Please contact your local Volkswagen Commercial Vehicles Van Centre for details of the standard equipment and optional extras available.

| systems panel van & Conversions upholstery & connectivity information options | systems panel van & Conversions | oment Model variants Paint & Infotainment Technical Price list upholstery & connectivity information | ccessories Finance Finance, options insurance, servicing & warranties |
|---|---------------------------------|---|--|
|---|---------------------------------|---|--|



Paint & upholstery



Candy White. Solid paint finish.



Ontario Green. Solid paint finish.



Cherry Red. Solid paint finish.

Deep Ocean Blue. Solid paint finish.



Bright Orange. Solid paint finish



Reflex Silver¹. Metallic paint finish.



<





*



'Austin' upholstery. Titanium Black.

1 Optional at extra cost.

Please note: Screen representations do not allow exact reproduction of paint and upholstery colours.

Illustrations include options at extra charge. Please contact your local Volkswagen Commercial Vehicles Van Centre for details of the standard equipment and optional extras applicable in your country.

Exterior Interior Drive systems Assis sys

Assistance Crafter systems panel van Crafter Bodies Business Pack

& Conversions

Equipment Model variants

Paint & Infotainment upholstery & connectivity

Technical information

Price list

Accessories

Finance

options

Finance, insurance, servicing & warranties



Infotainment & connectivity





01 Composition Audio radio system. The Composition Audio features a 5 inch display and comes with USB and mobile phone interface. Standard on Startline model.

02 Composition Colour DAB+ radio system. The Composition Colour DAB+ radio system features a 6.5 inch TFT touch-screen colour display, two USB (type-C) ports, Bluetooth[®], SD card slot and four speakers delivering 20 watt output. It also features App-Connect, an integrated eSIM and mobile online services as part of We Connect¹ and We Connect Plus^{1,2}. Standard on Trendline and optional on Startline models.

03 Discover Media satellite navigation system. The optional Discover Media satellite navigation system features an 8 inch colour touch-screen with proximity sensor. The system also includes DAB+ a 32GB media storage, natural voice control, free map updates via the internet and mobile online services with Volkswagen We Connect Plus^{1,2}, wireless App-Connect³ and integrated eSIM. Optional on all models.

1 To use We Connect services, you need to have a Volkswagen ID user account, and must log into We Connect with your username and password. In addition, a separate We Connect ontract or We Connect Plus contract must be concluded online with Volkswagen AG. For We Connect Plus, you have 90 days from the handover of the vehicle to register the vehicle at www.portal.volkswagen-we.com, and use the services for the full duration of the agreed free period. 2 Free of charge for the first year when you order Composition Colour or Discover Media navigation systems. There is an extra charge in the event of renewal once the free period has expired. 3 Only in conjunction with compatible Apple CarPlay devices on the Discover Media navigation system.

| Exterior | Interior | Drive systems | Assistance systems | Crafter panel van | Crafter Bodies & Conversions | Equipment | Model variants | Infotainment & connectivity • • | Technical information | Price list | Accessories | Finance options | Finance, insurance, servicing & warranties |
|----------|----------|---------------|-----------------------|----------------------|---------------------------------|-----------|----------------|---------------------------------------|--------------------------|------------|-------------|--------------------|---|
| | | | | | | | | | | | | | |



Test drive

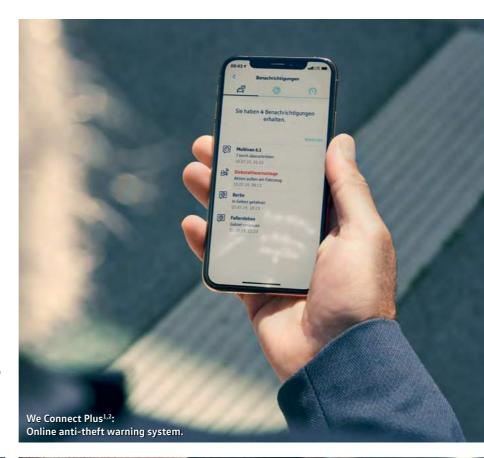






We Connect¹ and We Connect Plus^{1,2}

With Volkswagen We Connect¹ driving a van will now be even more digital, closely integrated and comfortable. A wide range of services gives you quick access to the Crafter panel van – conveniently via your smartphone. The heart of the system is the We Connect¹ App. It connects your smartphone to the vehicle with an integrated eSIM card. The standard We Connect¹ package includes various vehicle reports, useful tools for service planning and a breakdown call. Also included: the parking position finder, which guides you directly to the vehicle. You can add many other services with the We Connect Plus^{1,2} package. For example, using your smartphone, the online anti-theft warning system³ immediately sends a message to the mobile phone in the event of burglary attempts, and thanks to online map updates, the map material is always up to date. To take advantage of these exclusive services, you can register today with the We Connect¹ Portal. Once your vehicle has been activated, you can access the full range of Mobile Online Services.





We Connect¹

Breakdown call Information call Parking Position Automatic Accident Notification Vehicle status Doors & Lights Vehicle Health Report Driving Data Service Scheduling







We Connect Plus^{1,2}

| Online Traffic Information ⁶ | |
|---|--|
| Online POI search | |
| Online Map Update | |
| Online Voice Control | |
| Media Streaming ⁵ | |
| Area Alert | |
| Online anti-theft warning system ³ | |
| Speed Alert | |
| Horn & Turn Signals | |
| Online Route Calculation | |
| Filling Stations | |
| Parking Spaces | |
| | |

1 To use We Connect services, you need a Volkswagen ID user account and must log in to We Connect with your user name and password. A separate We Connect Plus contract or We Connect Plus contract will also need to be made online with Volkswagen AG. For We Connect Plus you have 90 days after the handover of the vehicle to register the vehicle on www.portal.volkswagen-we.com and can use services free during this time. 2 Free of charge for the first year when you order Composition Colour or Discover Media navigation system. There is an extra charge in the event of renewal once the free period has expired. 3 Only in combination with the anti theft alarm system. Optional on all models. 4 Available late 2020. 5 Only available in conjunction with the Discover Media navigation system and Streaming & Internet package. Optional at extra cost.

Images shown are for illustrative purposes only. Vehicles shown are not UK specification.

| Exterior | Interior | Drive systems | Assistance systems | Crafter panel van | Crafter Bodies & Conversions | Equipment | Model variants | Infotainment & connectivity | Price list | Accessories | Finance options | Finance, insurance, servicing & warranties |
|----------|----------|---------------|-----------------------|----------------------|---------------------------------|-----------|----------------|--------------------------------|------------|-------------|--------------------|---|
| | | | | | | | | | | | | |

< 🕋 >

Engine & gearbox data

| | | 2.0 TDI 140PS | 2.0 TDI 177PS |
|--------------------------------------|---|--|---|
| Common-rail/exhaust-gas turbocharger | Common-rail/exhaust-gas turbocharger | Common-rail/exhaust-gas turbocharger | Common-rail/exhaust-gas turbocharger |
| Euro 6d-TEMP-EVAP-ISC | Euro 6* | Euro 6d-TEMP-EVAP-ISC | Euro 6d-TEMP-EVAP-ISC* |
| 4 | 4 | 4 | 4 |
| 1,968cc | 1,968cc | 1,968cc | 1,968cc |
| 102 at 3,000-3,500 | 122 at 3,500 | 140 at 3,500-3,600 | 177 at 3,600 |
| 300 at 1,400-2,250 | 300 at 1,400-2,250 | 340 at 1,600-2,250 | 410 at 1,500-2,000 |
| 75 litres | 75 litres | 75 litres | 75 litres |
| 18 litres | 18 litres | 18 litres | 18 litres |
| • | • | • | • |
| • | • | • | • |
| - | | 0 | 0 |
| • | | • | • |
| - | • | 0 | 0 |
| | - | 0 | 0 |
| 140 A or 180 A | 140 A or 180 A | 140 A or 180 A | 140 A or 180 A |
| 92 Ah or 95 Ah | 92 Ah or 95 Ah | 92 Ah or 95 Ah | 92 Ah or 95 Ah |
| | Euro 6d-TEMP-EVAP-ISC 4 1,968cc 102 at 3,000-3,500 300 at 1,400-2,250 75 litres 18 litres • • - - 140 A or 180 A | Euro 6d-TEMP-EVAP-ISC Euro 6* 4 4 1,968cc 1,968cc 102 at 3,000-3,500 122 at 3,500 300 at 1,400-2,250 300 at 1,400-2,250 75 litres 75 litres 18 litres 18 litres • • • • 1100 • • • | Euro 6d-TEMP-EVAP-ISC Euro 6* Euro 6d-TEMP-EVAP-ISC 4 4 4 1,968cc 1,968cc 1,968cc 102 at 3,000-3,500 122 at 3,500 140 at 3,500-3,600 300 at 1,400-2,250 300 at 1,400-2,250 340 at 1,600-2,250 75 litres 75 litres 75 litres 18 litres 18 litres 18 litres • • • - • • - • • - • • - • • - • • - • • - • • - • • - • • - • • - • • - • • - • • - • • - • • - • • |

• Standard O Available - Not available. * Please note CR50 models meet Euro 6 standards.

1 Alternator rating depends on trimline and additional optional equipment fitted. 2 Battery rating depends on additional optional equipment fitted.

| Exterior Interior Drive systems Assistance systems Crafter panel van Business Pack & Conversions Equipment Model variants upholstery Paint & upholstery Infotainment & connectivity Technical information Price list Accessories | Finance Finance, options insurance, servicing & warranties |
|---|---|
|---|---|

7

Conv



Panel van fuel consumption, performance and emissions

| Engine/t | ransmission | CO ₂ emissions, g/km ¹ Max. Min. | Urban mpg (ltr/100km) ¹ | Extra-Urban mpg (ltr/100km) ¹ | Combined mpg (ltr/100km) ¹ | Top speed, mph, (where law permits) |
|-----------|-------------------------------------|---|---------------------------------------|---|--|--|
| Startline | medium wheelbase with high roof | | | | | |
| CR30 | 2.0TDI 102PS FWD 6-speed manual | 199 - 199 | 35.8 (7.9) | 38.7 (7.3) | 37.2 (7.6) | 88 |
| CR35 | 2.0TDI 102PS FWD 6-speed manual | 199 - 199 | 35.8 (7.9) | 37.8 (7.3) | 37.2 (7.6) | 88 |
| | 2.0TDI 140PS FWD 6-speed manual | 203 - 203 | 34.4 (8.2) | 38.2 (7.4) | 36.7 (7.7) | 98 |
| | 2.0TDI 140PS 4MOTION 6-speed manual | 240 - 240 | 27.7 (10.2) | 32.8 (8.6) | 31.0 (9.1) | 96 |
| | 2.0TDI 140PS FWD 8-speed automatic | 194 - 194 | 35.3 (8.0) | 39.8 (7.1) | 38.2 (7.4) | 96 |
| | 2.0TDI 140PS RWD 6-speed manual | 194 - 194 | 21.1 (8.0) | 18.2 (6.9) | 19.4 (7.4) | 98 |
| Startline | long wheelbase with high roof | | | | | |
| CR35 | 2.0TDI 102PS FWD 6-speed manual | 203 - 199 | 35.8 (7.9) | 38.7 (7.3) | 37.2 (7.6) | 88 |
| | 2.0TDI 140PS FWD 6-speed manual | 205 - 205 | 34.4 (8.2) | 37.7 (7.5) | 36.2 (7.8) | 98 |
| | 2.0TDI 140PS FWD 8-speed automatic | 202 - 202 | 33.2 (8.5) | 38.7 (7.3) | 36.7 (7.7) | 96 |
| | 2.0TDI 140PS RWD 6-speed manual | 194 - 194 | 35.3 (8.0) | 40.9 (6.9) | 38.2 (7.4) | 98 |
| CR40 | 2.0TDI 177PS FWD 6-speed manual | 193 - 193 | 32.5 (8.7) | 43.5 (6.5) | 38.7 (7.3) | 56 |
| | 2.0TDI 177PS FWD 8-speed automatic | 204 - 204 | 32.1 (8.8) | 39.2 (7.2) | 36.7 (7.7) | 56 |
| | | | | | | |

1 These vehicles are WLTP (Worldwide Harmonised Light-Duty Vehicles Test Procedure) type approved vehicles. More information is available at www.volkswagen-vans.co.uk/about-us/wltp. However, to facilitate comparison between different models from different manufacturers and to accommodate the full transition to this new testing regime, we have displayed NEDC figures. These NEDC figures have been derived from WLTP testing, and may not be equivalent to NEDC figures from NEDC testing, so comparisons may be unreliable. Fuel consumption and efficiency figures are provided for comparative purposes only and may not reflect 'real world' driving results. Choice of wheels and other options may affect fuel consumption and emissions data.

| Exterior | Interior | Drive systems | Assistance systems | Crafter panel van | Crafter Bodies & Conversions | Business Pack | Equipment | Model variants | Paint & upholstery | Technical information | Accessories | Finance options | Finance, insurance, servicing & warranties |
|----------|----------|---------------|-----------------------|----------------------|---------------------------------|---------------|-----------|----------------|-----------------------|--------------------------|-------------|--------------------|---|
| | | | | | | | | | | • • • • | | | |

Test drive

ň

| Engine/tr | ansmission | CO ₂ emissions, g/km ¹ Max. Min. | Urban mpg (Itr/100km) ¹ | Extra-Urban mpg (Itr/100km) ¹ | Combined mpg (ltr/100km) ¹ | Top speed, mph, (where law permits) |
|-----------|--|---|---------------------------------------|---|--|--|
| Trendline | medium wheelbase with high roof | | | | | |
| CR35 | 2.0TDI 102PS FWD 6-speed manual | 199 - 199 | 35.8 (7.9) | 38.7 (7.3) | 37.2 (7.6) | 88 |
| | 2.0TDI 140PS FWD 6-speed manual | 203 - 203 | 34.4 (8.2) | 38.2 (7.4) | 36.7 (7.7) | 98 |
| | 2.0TDI 140PS 4MOTION 6-speed manual | 240 - 240 | 27.7 (10.2) | 32.8 (8.6) | 31.0 (9.1) | 98 |
| | 2.0TDI 140PS FWD 8-speed automatic | 194 - 194 | 35.3 (8.0) | 39.8 (7.1) | 38.2 (7.4) | 98 |
| | 2.0TDI 140PS RWD 6-speed manual | 194 - 194 | 35.3 (8.0) | 40.9 (6.9) | 38.2 (7.4) | 98 |
| | 2.0TDI 177PS FWD 6-speed manual | 208 - 206 | 32.5 (8.7) | 38.7 (7.3) | 36.2 (7.8) | 103 |
| | 2.0TDI 177PS 4MOTION 8-speed automatic | 245 - 245 | 28.0 (10.1) | 31.7 (8.9) | 30.4 (9.3) | 98 |
| | 2.0TDI 177PS FWD 8-speed automatic | 203 - 203 | 34.4 (8.2) | 37.2 (7.6) | 36.7 (7.7) | 103 |
| | 2.0TDI 177PS RWD 6-speed manual | 207 - 207 | 34.0 (8.3) | 35.8 (7.9) | 35.8 (7.9) | 98 |
| CR35 | 2.0TDI 102PS FWD 6-speed manual | 203 - 199 | 35.8 (7.9) | 38.7 (7.3) | 37.2 (7.6) | 88 |
| | long wheelbase with high roof | | | | | |
| | 2.0TDI 140PS FWD 6-speed manual | 205 - 205 | 34.4 (8.2) | 37.7 (7.5) | 36.2 (7.8) | 98 |
| | 2.0TDI 140PS 4MOTION 6-speed manual | 240 - 240 | 27.7 (10.2) | 32.8 (8.6) | 31.0 (9.1) | 96 |
| | 2.0TDI 140PS FWD 8-speed automatic | 202 - 202 | 33.2 (8.5) | 38.7 (7.3) | 36.7 (7.7) | 96 |
| | 2.0TDI 140PS RWD 6-speed manual | 194 - 194 | 35.3 (8.0) | 40.9 (6.9) | 38.2 (7.4) | 98 |
| | 2.0TDI 177PS FWD 6-speed manual | 210 - 210 | 31.7 (8.9) | 38.2 (7.4) | 35.3 (8.0) | 103 |
| | 2.0TDI 177PS 4MOTION 8-speed automatic | 247 - 247 | 28.0 (10.1) | 31.4 (9.0) | 30.1 (9.4) | 98 |
| | 2.0TDI 177PS FWD 8-speed automatic | 209 - 209 | 32.8 (8.6) | 36.7 (7.7) | 35.3 (8.0) | 103 |
| | 2.0TDI 177PS RWD 6-speed manual | 207 - 207 | 32.1 (8.8) | 38.7 (7.3) | 35.8 (7.9) | 98 |
| Trendline | long wheelbase Maxi with high roof | | | | | |
| CR35 | 2.0TDI 140PS FWD 6-speed manual | 205 - 205 | 34.4 (8.2) | 37.7 (7.5) | 36.2 (7.8) | 98 |
| | 2.0TDI 140PS FWD 8-speed automatic | 205 - 202 | 33.2 (8.5) | 38.7 (7.3) | 36.7 (7.7) | 96 |
| | 2.0TDI 177PS FWD 6-speed manual | 210 - 210 | 31.7 (8.9) | 38.2 (7.4) | 35.3 (8.0) | 103 |

1 These vehicles are WLTP (Worldwide Harmonised Light-Duty Vehicles Test Procedure) type approved vehicles. More information is available at www.volkswagen-vans.co.uk/about-us/wltp. However, to facilitate comparison between different models from different manufacturers and to accommodate the full transition to this new testing regime, we have displayed NEDC figures. These NEDC figures have been derived from WLTP testing, and may not be equivalent to NEDC figures from NEDC testing, so comparisons may be unreliable. Fuel consumption and efficiency figures are provided for comparative purposes only and may not reflect 'real world' driving results. Choice of wheels and other options may affect fuel consumption and emissions data.

| Exterior | Interior | Drive systems | Assistance systems | Crafter panel van | Crafter Bodies & Conversions | Business Pack | Equipment | Model variants | Paint & upholstery | Infotainment & connectivity | Technical information | Price list | Accessories | Finance options | Finance, insurance, servicing & warranties |
|----------|----------|---------------|-----------------------|----------------------|---------------------------------|---------------|-----------|----------------|-----------------------|--------------------------------|--------------------------|------------|-------------|--------------------|---|
| | | | | | | | | | | | | | | | |

Conv



Panel van fuel consumption, performance and emissions (continued)

| Engine/tr | ansmission | Urban mpg (ltr/100km) ¹ | Extra-Urban mpg (Itr/100km) ¹ | Combined mpg (ltr/100km) ¹ | Top speed, mph (where law permits) | CO ₂ emissions, g/km ¹ |
|-----------|------------------------------------|---------------------------------------|---|--|---------------------------------------|---|
| Medium v | vheelbase with high roof | | | | | |
| CR50 | 2.0TDI 122PS RWD 6-speed manual | 26.2 (10.8) | 37.7 (7.5) | 32.5 (8.7) | 56 | 228 |
| | 2.0TDI 177PS RWD 6-speed manual | 25.2 (11.2) | 38.7 (7.3) | 32.5 (8.7) | 56 | 228 |
| | 2.0TDI 177PS RWD 8-speed automatic | 30.7 (9.2) | 35.8 (7.9) | 33.6 (8.4) | 56 | 219 |
| Long whe | elbase with high roof | | | | | |
| CR50 | 2.0TDI 122PS RWD 6-speed manual | 26.2 (10.8) | 37.7 (7.5) | 32.5 (8.7) | 56 | 228 |
| | 2.0TDI 177PS RWD 6-speed manual | 25.2 (11.2) | 38.7 (7.3) | 32.5 (8.7) | 56 | 228 |
| | 2.0TDI 177PS RWD 8-speed automatic | 31.4 (9.0) | 34.4 (8.2) | 33.2 (8.5) | 56 | 222 |
| Long whe | elbase Maxi with high roof | | | | | |
| CR50 | 2.0TDI 122PS RWD 6-speed manual | 26.2 (10.8) | 36.7 (7.7) | 32.1 (8.8) | 56 | 231 |
| | 2.0TDI 177PS RWD 6-speed manual | 25.0 (11.3) | 38.2 (7.4) | 32.1 (8.8) | 56 | 231 |
| | 2.0TDI 177PS RWD 8-speed automatic | 31.4 (9.0) | 34.4 (8.2) | 33.2 (8.5) | 56 | 222 |
| | | | | | | |

1 We are currently changing over to the new vehicle testing regime known as the Worldwide Harmonised Light Vehicle Test Procedure (WLTP). This is being phased in for Light Commercial Vehicles (LCVs) and replaces the New European Driving Cycle (NEDC) test procedure for establishing the official fuel consumption and CO₂ emissions figures for new vehicles. WLTP applies to all vehicle manufacturers. If you order an LCV now, it is likely to have different official fuel consumption, CO₂ emissions data and specification to that shown in the configurator. For more information, please speak to your local authorised Van Centre. Comparisons may be unreliable.

Other factors including Gross Vehicle Weight, trimline, extra equipment, options and accessories (wheels, tyres, etc.) may change vehicle parameters such as the weight, rolling resistance of the tyres and the aerodynamics and thus influence the fuel consumption, CO₂ emissions and driving performance values.

| Exterior | Interior | Drive systems | Assistance systems | Crafter panel van | Crafter Bodies & Conversions | Business Pack | Equipment | Model variants | Paint & upholstery | Technical information | Price list | Accessories | Finance options | Finance, insurance, servicing & warranties |
|----------|----------|---------------|-----------------------|----------------------|---------------------------------|---------------|-----------|----------------|-----------------------|--------------------------|------------|-------------|--------------------|---|
| | | | | | | | | | | | | | | |





Working with you

The Crafter panel van offers professional transport solutions for all: we promise to work with you to tailor your new Crafter panel van and optimise the payload for your individual business requirements. Simply call your local Van Centre directly to discuss your needs.

Panel van weights

| | | | | | Startline | | Trendline | |
|--|---|---|---|--|--|--|--|--|
| smission | Gross vehicle weight ¹ , kg | Axle load limit, front/rear, kg | Trailer weight braked 12%/ unbraked, kg | Gross train weight, kg | Unladen weight², kg | Payload ³ , kg | Unladen weight², kg | Payload ³ , kg |
| eelbase panel van with high roof | | | | | | | | |
| 2.0TDI 102PS FWD 6-speed manual | 3,000 | 1,800 / 2,100 | 2,500 / 750 | 5,500 | 2,044 - 2,199 | 801 - 956 | _ | _ |
| 2.0TDI 102PS FWD 6-speed manual | 3,500 | 1,800 / 2,100 | 2,500 / 750 | 5,500 | 2,044 - 2,199 | 1,301 - 1,456 | 2,099 - 2,259 | 1,241 - 1,401 |
| 2.0TDI 140PS FWD 6-speed manual | 3,500 | 1,800 / 2,100 | 3,000 / 750 | 6,000 | 2,053 - 2,207 | 1,293 - 1,447 | 2,108 - 2,268 | 1,232 - 1,392 |
| 2.0TDI 140PS 4MOTION 6-speed manual | 3,500 | 1,800 / 2,100 | 3,000 / 750 | 6,000 | 2,337 | 1,163 | | _ |
| 2.0TDI 140PS FWD 8-speed automatic | 3,500 | 1,800 / 2,100 | 3,000 / 750 | 6,000 | 2,239 - 2,092 | 1,261 - 1,408 | 2,300 - 2,361 | 1,200 - 1,403 |
| 2.0TDI 140PS RWD 6-speed manual | 3,500 | 1,800 / 2,100 | 3,000 / 750 | 6,500 | 2,300 | 1,200 | 2,361 - 2,245 | 1,139 - 1,255 |
| 2.0TDI 177PS FWD 8-speed automatic | 3,500 | 1,800 / 2,100 | 3,000 / 750 | 6,000 | _ | _ | 2,149 - 2,309 | 1,191 - 1,351 |
| 2.0TDI 177PS RWD 6-speed manual | 3,500 | 1,800 / 2,100 | 3,500 / 750 | 7,000 | _ | _ | 2,370 | 1,130 |
| 2.0TDI 177PS 4MOTION 6-speed manual | 3,500 | 1,800 / 2,100 | 3,000 / 750 | 6,000 | _ | _ | 2,404 | 1,096 |
| 2.0TDI 177PS 4MOTION 8-speed automatic | 3,500 | 1,800 / 2,100 | 3,000 / 750 | 6,000 | _ | _ | 2,436 | 1,064 |
| 2.0TDI 122PS RWD 6-speed manual | 5,000 | 2,200 / 3,500 | 3,500 / 750 | 7,500 | 2,484 | 2,516 | 2,575 | 2,425 |
| 2.0TDI 177PS RWD 6-speed manual | 5,000 | 2,200 / 3,500 | 3,500 / 750 | 8,000 | - | _ | 2,428 - 2,585 | 2,415 - 2,560 |
| 2.0TDI 177PS RWD 8-speed automatic | 5,000 | 2,200 / 3,500 | 3,500 / 750 | 8,000 | _ | _ | 2,546 | 2,454 |
| | 2.0TDI 102PS FWD 6-speed manual 2.0TDI 140PS FWD 6-speed manual 2.0TDI 140PS 4MOTION 6-speed manual 2.0TDI 140PS FWD 8-speed automatic 2.0TDI 140PS RWD 6-speed manual 2.0TDI 177PS FWD 8-speed automatic 2.0TDI 177PS FWD 6-speed manual 2.0TDI 177PS 4MOTION 6-speed manual 2.0TDI 177PS 4MOTION 8-speed automatic 2.0TDI 172PS RWD 6-speed manual 2.0TDI 172PS RWD 6-speed manual 2.0TDI 172PS RWD 6-speed manual | Insmission weight ¹ , kg eelbase panel van with high roof 3,000 2.0TDI 102PS FWD 6-speed manual 3,500 2.0TDI 102PS FWD 6-speed manual 3,500 2.0TDI 140PS FWD 6-speed manual 3,500 2.0TDI 140PS FWD 6-speed manual 3,500 2.0TDI 140PS FWD 8-speed manual 3,500 2.0TDI 140PS FWD 8-speed automatic 3,500 2.0TDI 140PS FWD 8-speed manual 3,500 2.0TDI 140PS RWD 6-speed manual 3,500 2.0TDI 177PS FWD 8-speed automatic 3,500 2.0TDI 177PS FWD 8-speed manual 3,500 2.0TDI 177PS RWD 6-speed manual 3,500 2.0TDI 177PS 4MOTION 6-speed manual 3,500 2.0TDI 177PS 4MOTION 8-speed automatic 3,500 2.0TDI 122PS RWD 6-speed manual 5,000 2.0TDI 122PS RWD 6-speed manual 5,000 | Issmission weight1, kg front/rear, kg eelbase panel van with high roof 3,000 1,800 / 2,100 2.0TDI 102PS FWD 6-speed manual 3,500 1,800 / 2,100 2.0TDI 102PS FWD 6-speed manual 3,500 1,800 / 2,100 2.0TDI 140PS FWD 6-speed manual 3,500 1,800 / 2,100 2.0TDI 140PS FWD 8-speed manual 3,500 1,800 / 2,100 2.0TDI 140PS FWD 8-speed manual 3,500 1,800 / 2,100 2.0TDI 140PS FWD 8-speed automatic 3,500 1,800 / 2,100 2.0TDI 140PS RWD 6-speed manual 3,500 1,800 / 2,100 2.0TDI 177PS FWD 8-speed automatic 3,500 1,800 / 2,100 2.0TDI 177PS RWD 6-speed manual 3,500 1,800 / 2,100 2.0TDI 177PS RWD 6-speed manual 3,500 1,800 / 2,100 2.0TDI 177PS 4MOTION 6-speed manual 3,500 1,800 / 2,100 2.0TDI 177PS 4MOTION 8-speed automatic 3,500 1,800 / 2,100 2.0TDI 122PS RWD 6-speed manual 5,000 2,200 / 3,500 2.0TDI 177PS RWD 6-speed manual 5,000 2,200 / 3,500 | Gross vehicle weight ¹ , kg Axle load limit, front/rear, kg braked 12%/ unbraked, kg eelbase panel van with high roof 3,000 1,800 / 2,100 2,500 / 750 2.0TDI 102PS FWD 6-speed manual 3,000 1,800 / 2,100 2,500 / 750 2.0TDI 102PS FWD 6-speed manual 3,500 1,800 / 2,100 2,500 / 750 2.0TDI 140PS FWD 6-speed manual 3,500 1,800 / 2,100 3,000 / 750 2.0TDI 140PS FWD 6-speed manual 3,500 1,800 / 2,100 3,000 / 750 2.0TDI 140PS FWD 8-speed manual 3,500 1,800 / 2,100 3,000 / 750 2.0TDI 140PS FWD 8-speed automatic 3,500 1,800 / 2,100 3,000 / 750 2.0TDI 140PS FWD 8-speed automatic 3,500 1,800 / 2,100 3,000 / 750 2.0TDI 177PS FWD 8-speed automatic 3,500 1,800 / 2,100 3,000 / 750 2.0TDI 177PS RWD 6-speed manual 3,500 1,800 / 2,100 3,000 / 750 2.0TDI 177PS RWD 6-speed manual 3,500 1,800 / 2,100 3,000 / 750 2.0TDI 177PS RWD 6-speed manual 3,500 1,800 / 2,100 3,000 / 750 2.0TDI 177PS RWD 6-speed manual < | Brancission Gross vehicle weight ¹ , kg Axle load limit, front/rear, kg braked 12%/ unbraked, kg Gross train weight, kg eelbase panel van with high roof 3,000 1,800 / 2,100 2,500 / 750 5,500 2.0TDI 102PS FWD 6-speed manual 3,000 1,800 / 2,100 2,500 / 750 5,500 2.0TDI 140PS FWD 6-speed manual 3,500 1,800 / 2,100 3,000 / 750 6,000 2.0TDI 140PS FWD 6-speed manual 3,500 1,800 / 2,100 3,000 / 750 6,000 2.0TDI 140PS FWD 6-speed manual 3,500 1,800 / 2,100 3,000 / 750 6,000 2.0TDI 140PS FWD 8-speed automatic 3,500 1,800 / 2,100 3,000 / 750 6,000 2.0TDI 140PS RWD 6-speed manual 3,500 1,800 / 2,100 3,000 / 750 6,000 2.0TDI 17PS FWD 8-speed automatic 3,500 1,800 / 2,100 3,000 / 750 6,000 2.0TDI 17PS FWD 6-speed manual 3,500 1,800 / 2,100 3,000 / 750 6,000 2.0TDI 17PS FWD 8-speed automatic 3,500 1,800 / 2,100 3,000 / 750 6,000 2.0TDI 17PS 4MOTION 6-speed manual | Issmission Gross vehicle weight', kg Axle load limit, front/rear, kg Trailer weight braked 12%/ unbraked, kg Gross train weight, kg Unladen weight', kg eelbase panel van with high roof 2.0TDI 102PS FWD 6-speed manual 3,000 1,800 / 2,100 2,500 / 750 5,500 2,044 - 2,199 2.0TDI 102PS FWD 6-speed manual 3,500 1,800 / 2,100 2,500 / 750 5,500 2,044 - 2,199 2.0TDI 102PS FWD 6-speed manual 3,500 1,800 / 2,100 3,000 / 750 6,000 2,053 - 2,207 2.0TDI 140PS FWD 6-speed manual 3,500 1,800 / 2,100 3,000 / 750 6,000 2,337 2.0TDI 140PS FWD 8-speed automatic 3,500 1,800 / 2,100 3,000 / 750 6,000 2,239 - 2,092 2.0TDI 140PS FWD 8-speed automatic 3,500 1,800 / 2,100 3,000 / 750 6,000 - 2.0TDI 140PS RWD 6-speed manual 3,500 1,800 / 2,100 3,000 / 750 6,000 - 2.0TDI 140PS RWD 6-speed manual 3,500 1,800 / 2,100 3,000 / 750 6,000 - 2.0TDI 177PS RWD 6-speed manual 3,500 1,800 / 2,100 | Axle load limit, front/rear, kg Trailer weight, braked 12%/ unbraked, kg Gross train weight, kg Unladen weight', kg Payload', kg eelbase panel van with high roof 2.0TDI 102PS FWD 6-speed manual 3,000 1,800 / 2,100 2,500 / 750 5,500 2,044 - 2,199 801 - 956 2.0TDI 102PS FWD 6-speed manual 3,500 1,800 / 2,100 2,500 / 750 5,500 2,044 - 2,199 801 - 956 2.0TDI 102PS FWD 6-speed manual 3,500 1,800 / 2,100 3,000 / 750 6,000 2,053 - 2,207 1,293 - 1,447 2.0TDI 140PS FWD 6-speed manual 3,500 1,800 / 2,100 3,000 / 750 6,000 2,337 1,163 2.0TDI 140PS FWD 6-speed manual 3,500 1,800 / 2,100 3,000 / 750 6,000 2,239 - 2,092 1,261 - 1,408 2.0TDI 140PS FWD 6-speed manual 3,500 1,800 / 2,100 3,000 / 750 6,000 - - 2.0TDI 140PS RWD 6-speed manual 3,500 1,800 / 2,100 3,000 / 750 6,000 - - 2.0TDI 177PS FWD 8-speed automatic 3,500 1,800 / 2,100 3,000 / 750 6,000 -< | Image: semission Gross vehicle weight, kg Axle load limit, front/rear, kg Trailer weight, kg Gross train weight, kg Unladen weight, kg Payload ¹ , kg Unladen weight ² , kg eelbase panel van with high roof 2.0TDI 102P5 FWD 6-speed manual 3,000 1,800 / 2,100 2,500 / 750 5,500 2,044 - 2,199 801 - 956 - 2.0TDI 102P5 FWD 6-speed manual 3,500 1,800 / 2,100 2,500 / 750 5,500 2,044 - 2,199 1,301 - 1,456 2,099 - 2,259 2.0TDI 102P5 FWD 6-speed manual 3,500 1,800 / 2,100 3,000 / 750 6,000 2,053 - 2,207 1,293 - 1,447 2,108 - 2,268 2.0TDI 140P5 FWD 6-speed manual 3,500 1,800 / 2,100 3,000 / 750 6,000 2,337 1,163 - 2.0TDI 140P5 FWD 6-speed manual 3,500 1,800 / 2,100 3,000 / 750 6,000 2,337 1,261 - 1,408 2,300 - 2,361 2.0TDI 140P5 FWD 6-speed manual 3,500 1,800 / 2,100 3,000 / 750 6,000 - - 2,419 - 2,309 2.0TDI 140P5 FWD 6-speed manual 3,500 1,800 / 2,100 3,000 / 750 |

1 We are currently changing over to the new vehicle testing regime known as the Worldwide Harmonised Light Vehicle Test Procedure (WLTP). This is being phased in for Light Commercial Vehicles (LCVs) and replaces the New European Driving Cycle (NEDC) test procedure for establishing the official fuel consumption and CO₂ emissions figures for new vehicles. WLTP applies to all vehicle manufacturers. If you order an LCV now, it is likely to have different official fuel consumption, CO₂ emissions data and specification to that shown in the configurator. For more information, please speak to your local authorised Van Centre. Comparisons may be unreliable.

Other factors including Gross Vehicle Weight, trimline, extra equipment, options and accessories (wheels, tyres, etc.) may change vehicle parameters such as the weight, rolling resistance of the tyres and the aerodynamics and thus influence the fuel consumption, CO₂ emissions and driving performance values.

2 Unladen weight includes approximately 90% fuel load and 75kg for driver.

3 Payload = gross vehicle weight minus unladen weight. Quoted weights are for vehicles with standard specification. Unladen weight and payload may be influenced by trimline, factory options and Van Centre fitted accessories.

The minimum payload range includes base specification vehicle. The maximum payload range includes the removal of standard features. Please contact your local Volkswagen Van Centre for more details.

| Exterior | Interior | Drive systems | Assistance systems | Crafter panel van | Crafter Bodies & Conversions | Equipment | Model variants | Paint & upholstery | Infotainment & connectivity | | Price list | Accessories | Finance options | Finance, insurance, servicing & warranties |
|----------|----------|---------------|-----------------------|----------------------|---------------------------------|-----------|----------------|-----------------------|--------------------------------|------|------------|-------------|--------------------|---|
| | | | | | | | | | | •••• | | | | wallanties |

< \land >

Panel van weights (continued)

| | | | | | | Startline | | Trendline | |
|------------|--|---|------------------------------------|---|---------------------------|------------------------|---------------------------|------------------------|---------------------------|
| Engine/tra | nsmission | Gross vehicle weight ¹ , kg | Axle load limit, front/rear, kg | Trailer weight braked 12%/ unbraked, kg | Gross train weight, kg | Unladen weight², kg | Payload ³ , kg | Unladen weight², kg | Payload ³ , kg |
| Long whee | lbase panel van with high roof | | | | | | | | |
| CR35 | 2.0TDI 102PS FWD 6-speed manual | 3,500 | 1,800 / 2,100 | 2,500 / 750 | 5,500 | 2,174 - 2,304 | 1,196 - 1,326 | 2,229 - 2,376 | 1,124 - 1,271 |
| | 2.0TDI 140PS FWD 6-speed manual | 3,500 | 1,800 / 2,100 | 3,000 / 750 | 6,000 | 2,183 - 2,313 | 1,187 - 1,317 | 2,238 - 2,385 | 1,115 - 1,262 |
| | 2.0TDI 140PS FWD 8-speed automatic | 3,500 | 1,800 / 2,100 | 3,000 / 750 | 6,000 | 2,345 - 2,224 | 1,155 - 1,276 | 2,417 - 2,270 | 1,083 - 1,230 |
| | 2.0TDI 140PS RWD 6-speed manual | 3,500 | 1,800 / 2,250 | 3,000 / 750 | 6,500 | 2,415 | 1,085 | 2,487 | 1,013 |
| | 2.0TDI 140PS 4MOTION 6-speed manual | 3,500 | 1,800 / 2,100 | 3,000 / 750 | 6,000 | _ | _ | 2,512 - 2,374 | 988 - 1,126 |
| | 2.0TDI 177PS FWD 6-speed manual | 3,500 | 1,800 / 2,100 | 3,000 / 750 | 6,000 | _ | _ | 2,247 - 2,394 | 1,106 - 1,253 |
| | 2.0TDI 177PS FWD 8-speed automatic | 3,500 | 1,800 / 2,100 | 3,000 / 750 | 6,000 | _ | _ | 2,279 - 2,426 | 1,074 - 1,221 |
| | 2.0TDI 177PS RWD 6-speed manual | 3,500 | 1,800 / 2,250 | 3,500 / 750 | 7,000 | _ | | 2,496 - 2,358 | 1,004 - 1,142 |
| | 2.0TDI 177PS 4MOTION 8-speed automatic | 3,500 | 1,800 / 2,100 | 3,000 / 750 | 6,000 | _ | _ | 2,415 | 1,085 |
| CR40 | 2.0TDI 177PS FWD 6-speed manual | 4,000 | 2,100 / 2,380 | 2,500 / 750 | 7,000 | 2,349 | 1,651 | | _ |
| | 2.0TDI 177PS FWD 8-speed automatic | 4,000 | 2,100 / 2,380 | 2,500 / 750 | 7,000 | 2,381 | 1,619 | _ | _ |
| CR50 | 2.0TDI 122PS RWD 6-speed manual | 5,000 | 2,200 / 3,500 | 3,500 / 750 | 7,500 | 2,634 | 2,366 | 2,706 | 2,294 |
| | 2.0TDI 177PS RWD 6-speed manual | 5,000 | 2,200 / 3,500 | 3,500 / 750 | 8,000 | 2,570 - 2,643 | 2,357 - 2,430 | 2,583 - 2,715 | 2,267 |
| | 2.0TDI 177PS RWD 8-speed automatic | 5,000 | 2,200 / 3,500 | 3,500 / 750 | 8,000 | - | _ | 2,757 | 2,243 |
| Long whee | lbase Maxi with high roof | | | | | | | | |
| CR35 | 2.0TDI 140PS FWD 6-speed manual | 3,500 | 1,800 / 2,100 | 3,000 / 750 | 6,000 | _ | | 2,296 - 2,459 | 1,041 - 1,204 |
| | 2.0TDI 140PS FWD 8-speed automatic | 3,500 | 1,800 / 2,100 | 3,000 / 750 | 6,000 | - | _ | 2,491 - 2,347 | 1,009 -1,153 |
| | 2.0TDI 177PS FWD 6-speed manual | 3,500 | 1,800 / 2,100 | 3,000 / 750 | 6,000 | - | _ | 2,315 - 2,469 | 1,031 - 1,185 |
| CR50 | 2.0TDI 122PS RWD 6-speed manual | 5,000 | 2,200 / 3,500 | 3,500 / 750 | 7,500 | 2,704 | 2,296 | 2,780 | 2,220 |
| | 2.0TDI 177PS RWD 6-speed manual | 5,000 | 2,200 / 3,500 | 3,500 / 750 | 8,000 | _ | _ | 2,789 | 2,211 |
| | 2.0TDI 177PS RWD 8-speed automatic | 5,000 | 2,200 / 3,500 | 3,500 / 750 | 8,000 | | _ | 2,757 | 2,243 |

1 We are currently changing over to the new vehicle testing regime known as the Worldwide Harmonised Light Vehicle Test Procedure (WLTP). This is being phased in for Light Commercial Vehicles (LCVs) and replaces the New European Driving Cycle (NEDC) test procedure for establishing the official fuel consumption and CO₂ emissions figures for new vehicles. WLTP applies to all vehicle manufacturers. If you order an LCV now, it is likely to have different official fuel consumption, CO₂ emissions data and specification to that shown in the configurator. For more information, please speak to your local authorised Van Centre. Comparisons may be unreliable.

Other factors including Gross Vehicle Weight, trimline, extra equipment, options and accessories (wheels, tyres, etc.) may change vehicle parameters such as the weight, rolling resistance of the tyres and the aerodynamics and thus influence the fuel consumption, CO₂ emissions and driving performance values.

2 Unladen weight includes approximately 90% fuel load and 75kg for driver.

3 Payload = gross vehicle weight minus unladen weight. Quoted weights are for vehicles with standard specification. Unladen weight and payload may be influenced by trimline, factory options and Van Centre fitted accessories.

The minimum payload range includes base specification vehicle. The maximum payload range includes the removal of standard features. Please contact your local Volkswagen Van Centre for more details.

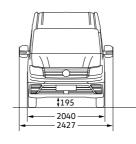
| Exterior | Interior | Drive systems | Assistance systems | Crafter panel van | Crafter Bodies & Conversions | Business Pack | Equipment | Model variants | Paint & upholstery | Technical information | Accessories | Finance options | Finance, insurance, servicing & warranties |
|----------|----------|---------------|-----------------------|----------------------|---------------------------------|---------------|-----------|----------------|-----------------------|--------------------------|-------------|--------------------|---|
| | | | | | | | | | | | | | |

Panel van dimensions

Find a Tour Centre

CR30/35 medium wheelbase

| Roof height | | Low ¹ (optional) | High ¹ (standard) |
|----------------------------------|--|--------------------------------|---------------------------------|
| Wheelbase | | 3,640 | 3,640 |
| Load compartment | length, mm | 3,450/3,201** | 3,450/3,201** |
| | width, mm | 1,832 | 1,832 |
| | width between wheel arches, mm | 1,380 | 1,380 |
| | height, mm (FWD/RWD & 4MOTION) | 1,726/1,626 | 1,961/1,861 |
| | load volume, m ³ (FWD/RWD & 4MOTION) | 9.9/9.3 | 10.7/9.3 |
| Side sliding door | width, mm | 1,311 | 1,311 |
| | height, mm | 1,587 | 1,722 |
| Rear wing doors | width, mm | 1,552 | 1,552 |
| | height, mm | 1,605 | 1,740 |
| Furning circle (wall to wall), m | | 13.6 | 13.6 |
| | | | |



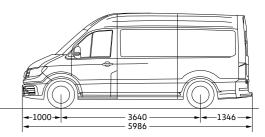




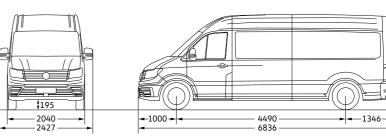
Illustration shown is CR35 medium wheelbase panel van with high roof. * This value applies for RWD & 4MOTION all-wheel drive. **Load compartment length, max. (at floor level)/load compartment length, min.

All dimensions in millimetres (mm), unless otherwise stated.

1 CR30 and CR35: RWD & 4MOTION derivatives have a lower internal load height due to a raised floor (by 100mm).

CR35 long wheelbase

| Roof height | | High ¹ (standard) | Super-high ¹ (optional) |
|----------------------------------|--|---------------------------------|---------------------------------------|
| Wheelbase | | 4,490 | 4,490 |
| Load compartment | length, mm | 4,300/4,051** | 4,300/4,051** |
| | width, mm | 1,832 | 1,832 |
| | width between wheel arches, mm | 1,380 | 1,380 |
| | height, mm (FWD/RWD & 4MOTION) | 1,961/1,861 | 2,189/2,089 |
| | load volume, m ³ (FWD/RWD & 4MOTION) | 14.4/13.6 | 16.1/15.3 |
| Side sliding door | width, mm | 1,311 | 1,311 |
| | height, mm | 1,822 | 1,822 |
| Rear wing doors | width, mm | 1,552 | 1,552 |
| | height, mm | 1,840 | 1,840 |
| Turning circle (wall to wall), m | | 16.2 | 16.2 |
| | | | |



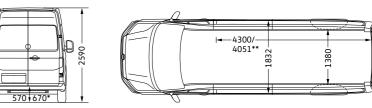


Illustration shown is CR35 long wheelbase panel van with high roof.

On high roof models, this value applies for RWD & 4MOTION all-wheel drive and rear-wheel drive.
 On super-high roof models, this value applies for RWD & 4MOTION all-wheel drive only.

**Load compartment length, max. (at floor level)/load compartment length, min.

Please note: all measurements listed are based on series vehicles. The loading sill and height dimensions listed here may vary by approximately ±50 mm depending on the equipment fitted and load. The vehicle drawings are not to scale.

All dimensions in millimetres (mm), unless otherwise stated.

1 CR35: RWD & 4MOTION derivatives have a lower internal load height due to a raised floor (by 100mm).

| Exterior | Interior | Drive systems | Assistance systems | Crafter panel van | Crafter Bodies & Conversions | Business Pack | Equipment | Model variants | Paint & upholstery | Infotainment & connectivity | Technical information | |
|----------|----------|---------------|-----------------------|----------------------|---------------------------------|---------------|-----------|----------------|-----------------------|--------------------------------|-----------------------|---|
| | | | | | | | | | | | | |
| | | | | | | | | | | | | 4 |


Price list Accessories Finance Finance, options insurance, servicing & warranties Find a Tour Centre

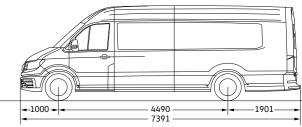


Panel van dimensions (continued)

CR35 long wheelbase Maxi

| Roof height | | High ¹ (standard) | Super-high ¹ (optional) |
|----------------------------------|--|---------------------------------|---------------------------------------|
| Wheelbase | | 4,490 | 4,490 |
| Load compartment | length, mm | 4,855/4,606** | 4,855/4,606** |
| | width, mm | 1,832 | 1,832 |
| | width between wheel arches, mm | 1,380 | 1,380 |
| | height, mm (FWD/RWD & 4MOTION) | 1,961/1,861 | 2,196/2,096 |
| | load volume, m ³ (FWD/RWD & 4MOTION) | 16.4/15.5 | 18.4/17.5 |
| Side sliding door | width, mm | 1,311 | 1,311 |
| | height, mm | 1,822 | 1,822 |
| Rear wing doors | width, mm | 1,552 | 1,552 |
| | height, mm | 1,840 | 1,840 |
| Turning circle (wall to wall), m | | 16.2 | 16.2 |
| | | | |







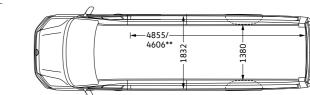


Illustration shown is CR35 long wheelbase Maxi with high roof. * This value applies for RWD & 4MOTION all-wheel drive.

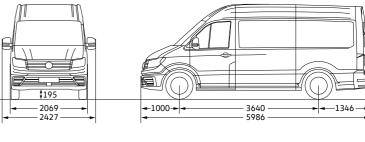
**Load compartment length, max. (at floor level)/load compartment length, min.

All dimensions in millimetres (mm), unless otherwise stated.

1 CR35: RWD & 4MOTION derivatives have a lower internal load height due to a raised floor (by 100mm).

CR50 medium wheelbase

| Roof height | | High (standard) | |
|----------------------------------|--------------------------------|--------------------|--|
| Wheelbase | | 3,640 | |
| Load compartment | length, mm | 3,450/3,201* | |
| | width, mm | 1,832 | |
| | width between wheel arches, mm | 1,030 | |
| | height, mm | 1,861 | |
| | load volume, m ³ | 13.6 | |
| Side sliding door | width, mm | 1,311 | |
| | height, mm | 1,722 | |
| Rear wing doors | width, mm | 1,552 | |
| | height, mm | 1,740 | |
| Turning circle (wall to wall), m | | 16.2 | |



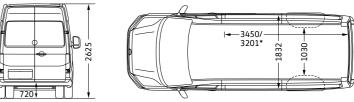


Illustration shown is CR50 medium wheelbase with high roof.

* Load compartment length, max. (at floor level)/load compartment length, min.

Please note: all measurements listed are based on series vehicles. The loading sill and height dimensions listed here may vary by approximately ±50 mm depending on the equipment fitted and load. The vehicle drawings are not to scale.

All dimensions in millimetres (mm), unless otherwise stated.

| Exterior | Interior | Drive systems | Assistance systems | Crafter panel van | Crafter Bodies & Conversions | Business Pack | Equipment | Model variants | Paint & upholstery | Infotainment & connectivity |
|----------|----------|---------------|-----------------------|----------------------|---------------------------------|---------------|-----------|----------------|-----------------------|--------------------------------|
| | | | | | | | | | | |



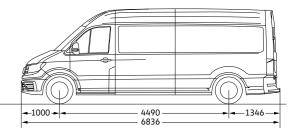
Find a Tour Centre <

Panel van dimensions (continued)

CR50 long wheelbase

| Roof height | | High (standard) | Super-high (optional) |
|----------------------------------|--------------------------------|--------------------|--------------------------|
| Wheelbase | | 4,490 | 4,490 |
| Load compartment | length, mm | 4,300/4,051* | 4,300/4,051* |
| | width, mm | 1,832 | 1,832 |
| | width between wheel arches, mm | 1,030 | 1,030 |
| | height, mm | 1,861 | 2,089 |
| | load volume, m ³ | 13.6 | 15.3 |
| Side sliding door | width, mm | 1,311 | 1,311 |
| | height, mm | 1,722 | 1,722 |
| Rear wing doors | width, mm | 1,552 | 1,552 |
| | height, mm | 1,740 | 1,740 |
| Turning circle (wall to wall), m | | 16.2 | 16.2 |
| | | | |







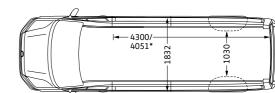


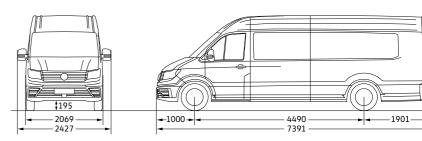
Illustration shown is CR50 long wheelbase with high roof. * Load compartment length, max. (at floor level)/load compartment length, min.

All dimensions in millimetres (mm), unless otherwise stated.

All dimensions in millimetres (mm), unless otherwise stated.

CR50 long wheelbase Maxi

| Roof height | | High (standard) | Super-high (optional) |
|----------------------------------|--------------------------------|--------------------|--------------------------|
| Wheelbase | | 4,490 | 4,490 |
| Load compartment | length, mm | 4,855/4,606* | 4,855/4,606* |
| | width, mm | 1,832 | 1,832 |
| | width between wheel arches, mm | 1,030 | 1,030 |
| | height, mm | 1,861 | 2,096 |
| | load volume, m ³ | 15.5 | 17.5 |
| Side sliding door | width, mm | 1,311 | 1,311 |
| | height, mm | 1,722 | 1,722 |
| Rear wing doors | width, mm | 1,552 | 1,552 |
| | height, mm | 1,740 | 1,740 |
| Turning circle (wall to wall), m | | 16.2 | 16.2 |



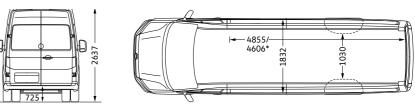



Illustration shown is CR50 long wheelbase Maxi with high roof.

* Load compartment length, max. (at floor level)/load compartment length, min.

Please note: all measurements listed are based on series vehicles. The loading sill and height dimensions listed here may vary by approximately ±50 mm depending on the equipment fitted and load. The vehicle drawings are not to scale.

| Exterior | Interior | Drive systems | Assistance systems | Crafter panel van | Crafter Bodies & Conversions | Business Pack | Equipment | Model variants | Paint & upholstery | Infotainment & connectivity | Technical information | Price list | Accessories | Finance options | Finance, insurance, servicing & warranties |
|----------|----------|---------------|-----------------------|----------------------|---------------------------------|---------------|-----------|----------------|-----------------------|--------------------------------|--------------------------|------------|-------------|--------------------|---|



*Manufacturer's on the road (OTR) package

| Model | CR30 and CR35 | CR50 |
|------------------------------------|---------------|---------|
| Delivery to Van Centre | £620.00 | £620.00 |
| Number plates | £20.00 | £20.00 |
| VAT | £128.00 | £128.00 |
| First registration fee | £55.00 | £55.00 |
| Vehicle excise duty (VED) 1st year | £265.00 | £165.00 |
| Basic OTR price (exc. VAT) | £960.00 | £860.00 |
| Total OTR price (inc. VAT) | | £988.00 |

| Exterior | Interior | Drive systems | Assistance systems | Crafter panel van | Crafter Bodies & Conversions | Business Pack | Equipment | Model variants | Paint & upholstery | Infotainment & connectivity | Technical information | Price list | Accessories | Finance options | Finance, insurance, |
|----------|----------|---------------|-----------------------|----------------------|---------------------------------|---------------|-----------|----------------|-----------------------|--------------------------------|-----------------------|------------|-------------|--------------------|------------------------|
| | | | | | | | | | | | | • • • • • | | | servicing & |
| | | | | | | | | | | | | • • • • • | | | warranties |
| | | | | | | | | | | | | | | | |





Panel van model prices

| Trimline | Engine/transmission/drive system | Basic exc. VAT | Total inc. VAT | Total RRP inc. OTR* exc. VAT | Total RRP inc. OTR* inc. VAT |
|-----------------------------------|-------------------------------------|-------------------|-------------------|---------------------------------|---------------------------------|
| Startline medium wheelbase witl | h high roof | | | | |
| CR30 | 2.0TDI 102PS FWD 6-speed manual | £27,220.00 | £32,664.00 | £28,180.00 | £33,752.00 |
| CR35 | 2.0TDI 102PS FWD 6-speed manual | £30,045.00 | £36,054.00 | £31,005.00 | £37,142.00 |
| | 2.0TDI 140PS FWD 6-speed manual | £31,535.00 | £37,842.00 | £32,495.00 | £38,930.00 |
| | 2.0TDI 140PS 4MOTION 6-speed manual | £37,465.00 | £44,958.00 | £38,425.00 | £46,046.00 |
| | 2.0TDI 140PS FWD 8-speed automatic | £33,355.00 | £40,026.00 | £34,315.00 | £41,114.00 |
| | 2.0TDI 140PS RWD 6-speed manual | £31,980.00 | £38,376.00 | £32,940.00 | £39,464.00 |
| CR50 | 2.0TDI 122PS RWD 6-speed manual | £34,100.00 | £40,920.00 | £34,960.00 | £41,908.00 |
| Startline long wheelbase with hig | - | | | | |
| CR35 | 2.0TDI 102PS FWD 6-speed manual | £31,580.00 | £37,896.00 | £32,540.00 | £38,984.00 |
| | 2.0TDI 140PS FWD 6-speed manual | £33,070.00 | £39,684.00 | £34,030.00 | £40,772.00 |
| | 2.0TDI 140PS FWD 8-speed automatic | £34,890.00 | £41,868.00 | £35,850.00 | £42,956.00 |
| | 2.0TDI 140PS RWD 6-speed manual | £33,515.00 | £40,218.00 | £34,475.00 | £41,306.00 |
| CR40 | 2.0TDI 177PS FWD 6-speed manual | £38,070.00 | £45,684.00 | £38,930.00 | £46,672.00 |
| | 2.0TDI 177PS FWD 8-speed automatic | £39,890.00 | £47,868.00 | £40,750.00 | £48,856.00 |
| CR50 | 2.0TDI 122PS RWD 6-speed manual | £35,635.00 | £42,762.00 | £36,495.00 | £43,750.00 |
| | 2.0TDI 177PS RWD 6-speed manual | £38,185.00 | £45,822.00 | £39,045.00 | £46,810.00 |

* Please click here for more details on manufacturer's on the road (OTR) package.

| Exterior | Interior | Drive systems | Assistance systems | Crafter panel van | Crafter Bodies & Conversions | Business Pack | Equipment | Model variants | Paint & upholstery | Infotainment & connectivity | | Price list | Accessories | Finance options | Finance, insurance, servicing & warranties |
|----------|----------|---------------|-----------------------|----------------------|---------------------------------|---------------|-----------|----------------|-----------------------|--------------------------------|--|------------|-------------|--------------------|---|
|----------|----------|---------------|-----------------------|----------------------|---------------------------------|---------------|-----------|----------------|-----------------------|--------------------------------|--|------------|-------------|--------------------|---|



Panel van model prices (continued)

| Trimline | Engine/transmission/drive system | Basic exc. VAT | Total inc. VAT | Total RRP inc. OTR* exc. VAT | Total RRP inc. OTR* inc. VAT |
|--|--|-------------------|-------------------|---------------------------------|---------------------------------|
| Startline long wheelbase Maxi with high roof | | | | | |
| CR50 | 2.0TDI 122PS RWD 6-speed manual | £36,545.00 | £43,854.00 | £37,405.00 | £44,842.00 |
| Trendline medium wheelbase with high roof | | | | | |
| CR35 | 2.0TDI 102PS FWD 6-speed manual | £31,530.00 | £37,836.00 | £32,490.00 | £38,924.00 |
| | 2.0TDI 140PS FWD 6-speed manual | £33,020.00 | £39,624.00 | £33,980.00 | £40,712.00 |
| | 2.0TDI 140PS FWD 8-speed automatic | £34,840.00 | £41,808.00 | £35,800.00 | £42,896.00 |
| | 2.0TDI 140PS RWD 6-speed manual | £33,465.00 | £40,158.00 | £34,425.00 | £41,246.00 |
| | 2.0TDI 140PS 4MOTION 6-speed manual | £38,950.00 | £46,740.00 | £39,910.00 | £47,828.00 |
| | 2.0TDI 177PS FWD 6-speed manual | £34,860.00 | £41,832.00 | £35,820.00 | £42,920.00 |
| | 2.0TDI 177PS FWD 8-speed automatic | £36,680.00 | £44,016.00 | £37,640.00 | £45,104.00 |
| | 2.0TDI 177PS RWD 6-speed manual | £35,305.00 | £42,366.00 | £36,265.00 | £43,454.00 |
| | 2.0TDI 177PS 4MOTION 8-speed automatic | £42,610.00 | £51,132.00 | £43,570.00 | £52,220.00 |
| CR50 | 2.0TDI 177PS RWD 6-speed manual | £38,135.00 | £45,762.00 | £38,995.00 | £46,750.00 |
| | 2.0TDI 177PS RWD 8-speed automatic | £39,955.00 | £47,946.00 | £40,815.00 | £48,934.00 |

* Please click here for more details on manufacturer's on the road (OTR) package.

| Exterior | Interior | Drive systems | Assistance systems | Crafter panel van | Crafter Bodies & Conversions | Business Pack | Equipment | Model variants | Paint & upholstery | Infotainment & connectivity | Technical information | Price list | Accessories | Finance options | Finance, insurance, servicing & warranties |
|----------|----------|---------------|-----------------------|----------------------|---------------------------------|---------------|-----------|----------------|-----------------------|--------------------------------|-----------------------|------------|-------------|--------------------|---|
| | | | | | | | | | | | | | | | |



Panel van model prices (continued)

| | | exc. VAT | inc. VAT | Total RRP inc. OTR* exc. VAT | Total RRP inc. OTR* inc. VAT |
|--|--|------------|------------|---------------------------------|---------------------------------|
| Trendline long wheelbase with high roof | | | | | |
| CR35 | 2.0TDI 102PS FWD 6-speed manual | £33,065.00 | £39,678.00 | £34,025.00 | £40,766.00 |
| | 2.0TDI 140PS FWD 6-speed manual | £34,555.00 | £41,466.00 | £35,515.00 | £42,554.00 |
| | 2.0TDI 140PS FWD 8-speed automatic | £36,375.00 | £43,650.00 | £37,335.00 | £44,738.00 |
| | 2.0TDI 140PS RWD 6-speed manual | £35,000.00 | £42,000.00 | £35,960.00 | £43,088.00 |
| | 2.0TDI 140PS 4MOTION 6-speed manual | £40,485.00 | £48,582.00 | £41,445.00 | £49,670.00 |
| | 2.0TDI 177PS FWD 6-speed manual | £36,395.00 | £43,674.00 | £37,355.00 | £44,762.00 |
| | 2.0TDI 177PS FWD 8-speed automatic | £38,215.00 | £45,858.00 | £39,175.00 | £46,946.00 |
| | 2.0TDI 177PS RWD 6-speed manual | £36,840.00 | £44,208.00 | £37,800.00 | £45,296.00 |
| | 2.0TDI 177PS 4MOTION 8-speed automatic | £44,145.00 | £52,974.00 | £45,105.00 | £54,062.00 |
| CR50 | 2.0TDI 177PS RWD 6-speed manual | £39,670.00 | £47,604.00 | £40,530.00 | £48,592.00 |
| | 2.0TDI 177PS RWD 8-speed automatic | £41,490.00 | £49,788.00 | £42,350.00 | £50,776.00 |
| Trendline long wheelbase Maxi with high roof | | | | | |
| CR35 | 2.0TDI 140PS FWD 6-speed manual | £35,465.00 | £42,558.00 | £36,425.00 | £43,646.00 |
| | 2.0TDI 140PS FWD 8-speed automatic | £37,285.00 | £44,742.00 | £38,245.00 | £45,830.00 |
| | 2.0TDI 177PS FWD 6-speed manual | £37,305.00 | £44,766.00 | £38,265.00 | £45,854.00 |
| CR50 | 2.0TDI 177PS RWD 6-speed manual | £40,580.00 | £48,696.00 | £41,440.00 | £49,684.00 |
| | 2.0TDI 177PS RWD 8-speed automatic | £42,400.00 | £50,880.00 | £43,260.00 | £51,868.00 |

* Please click here for more details on manufacturer's on the road (OTR) package.



Panel van options

| | | | | Startline | | Trendline |
|--|----------|-----------|-------------------|-----------------------|-------------------|-----------------------|
| Paint | PR Code | Van | Basic exc. VAT | Total RRP inc. VAT | Basic exc. VAT | Total RRP inc. VAT |
| Solid. Bright Orange (E3E3/2JB) ¹ , Candy White (B4B4), Cherry Red (4B4B), Deep Ocean (OPOP), Ontario Green (V7V7). | As shown | Panel van | 0 | 0 | 0 | 0 |
| Metallic. Indium Grey (X3X3), Reflex Silver (8E8E). | As shown | Panel van | £1,160.00 | £1,392.00 | £1,160.00 | £1,392.00 |
| Pearl effect. Deep Black (2T2T). | As shown | Panel van | £1,255.00 | £1,506.00 | £1,255.00 | £1,506.00 |
| Customised. Please contact your local Van Centre for availability. | - | Panel van | From £130.00 | From £156.00 | From £130.00 | From £156.00 |
| Interior trim | | | | | | |
| Seat trim covers in Austin fabric. Seats in Titanium Black/dashboard upper-lower in Titanium Black-Palladium/flooring in Pearl Grey. | NOL/AS | Panel van | • | • | • | • |
| Seat trim covers in Memphis fabric. Seats in Titanium Black/dashboard upper-lower in Titanium Black-Palladium/flooring in Pearl Grey. | N2C/AS | Panel van | £25.00 | £30.00 | £25.00 | £30.00 |
| Seat trim covers in Leatherette – Mesh. Seats in Palladium-Titanium Black/dashboard upper-lower in Titanium Black-Palladium/floor covering in Pearl Grey. | NOC/AL | Panel van | £55.00 | £66.00 | £55.00 | £66.00 |
| Seat trim covers in Robust fabric. Seats in Palladium-Titanium Black/dashboard upper-lower in Titanium Black-Palladium/floor covering in Pearl Grey. | N1C/AL | Panel van | £130.00 | £156.00 | £130.00 | £156.00 |
| Seating | | | | | | |
| Basic single driver's seat. | 3SH | Panel van | • | • | - | - |
| Basic single passenger seat. | ЗТН | Panel van | -£160.00 | -£192.00 | - | - |
| Comfort single driver's seat. With longitudinal seat adjustment, adjustable backrest, height adjustment, 2-way lumbar support, an adjustable seat cushion angle and a single armrest on the inner side. | 3SE | Panel van | £195.00 | £234.00 | • | • |
| Comfort single passenger seat. | 3TE | Panel van | -£105.00 | -£126.00 | -£105.00 | -£126.00 |
| Comfort plus single driver's seat. With longitudinal seat adjustment, adjustable backrest, height adjustment, 4-way electronic lumbar support, adjustable seat cushion angle and two armrests. | 3SF | Panel van | _ | - | £80.00 | £96.00 |
| Comfort plus single passenger seat. | 3TF | Panel van | - | - | -£55.00 | -£66.00 |
| Dual passenger seat in cab. With storage compartment and folding tray in backrest. | 3TS | Panel van | • | • | • | • |

• Standard – Not available O At no extra cost

Where additional equipment is required by chosen options, this will be at additional cost. See the relevant option for recommended pricing or consult your local authorised Van Centre.

1 Bright Orange – this comes without the standard painted trim panel in the bumper.

| Exterior Interior | Drive systems | Assistance systems | Crafter panel van | & Conversions | | Equipment | Model variants | Paint & upholstery | Infotainment & connectivity | | Price list | Accessories | Finance options | Finance, insurance, servicing & warranties |
|-------------------|---------------|-----------------------|----------------------|---------------|--|-----------|----------------|-----------------------|--------------------------------|--|------------|-------------|--------------------|---|
|-------------------|---------------|-----------------------|----------------------|---------------|--|-----------|----------------|-----------------------|--------------------------------|--|------------|-------------|--------------------|---|



Trendline

Startline

Panel van options (continued)

| | | | | Startime | | Hendline |
|--|---------|-----------|-------------------|-----------------------|-------------------|-----------------------|
| Seating (continued) | PR Code | Van | Basic exc. VAT | Total RRP inc. VAT | Basic exc. VAT | Total RRP inc. VAT |
| ergoComfort driver's seat. | 3SP | Panel van | - | - | £330.00 | £396.00 |
| ergoComfort passenger seat. | 3TP | Panel van | - | - | £220.00 | £264.00 |
| ergoActive driver's seat. Including massage function. | 3SK | Panel van | - | - | £390.00 | £468.00 |
| Heated driver's and front passenger seats. | 4A3 | Panel van | £330.00 | £396.00 | £330.00 | £396.00 |
| Swivelling driver's seat. | 3SD | Panel van | £390.00 | £468.00 | £205.00 | £246.00 |
| Swivelling passenger seat. | 3TD | Panel van | £15.00 | £18.00 | £15.00 | £18.00 |
| Wheel and tyre accessories | | | | | | |
| All-weather tyres. | VG1 | Panel van | £190.00 | £228.00 | £190.00 | £228.00 |
| Lockable wheel bolts. | 1PB | Panel van | £25.00 | £30.00 | £25.00 | £30.00 |
| Tyre mobility kit in lieu of spare wheel. Including 12V compressor and tyre sealant. | 1G8 | Panel van | 0 | 0 | 0 | 0 |
| Wheel trims. | 1ND | Panel van | £75.00 | £90.00 | £75.00 | £90.00 |
| Audio and communications | | | | | | |
| Composition Audio. With 5" display, USB and mobile phone interface. | 17D | Panel van | • | • | - | - |
| Composition Colour DAB+ with 6.5" touch-screen. USB interface, four speakers (two tweeters and two woofers), multi-function display plus, mobile phone interface, App-Connect and We Connect. | Z14 | Panel van | £495.00 | £594.00 | • | • |
| Discover Media navigation system with 8" touch-screen. DAB+, USB interface, four speakers (two tweeters and two woofers), multi-function display plus, mobile phone interface, App-Connect and We Connect preparation. | ZI7 | Panel van | £1,095.00 | £1,314.00 | £750.00 | £900.00 |
| Discover Media navigation system including 'Streaming & Internet' with 8" touch-screen. DAB+, USB interface, four speakers (two tweeters and two woofers), multi-function display plus, mobile phone interface, App-Connect and We Connect preparation. | ZIE | Panel van | £1,435.00 | £1,722.00 | £950.00 | £1,140.00 |
| e-Call and We Connect preparation. Only in combination with Overhead storage compartment QE4, Composition Colour radio system ZI4 or Discover Media navigation system ZI7. | R22 | Panel van | 0 | 0 | - | _ |

• Standard – Not available O At no extra cost

Where additional equipment is required by chosen options, this will be at additional cost. See the relevant option for recommended pricing or consult your local authorised Van Centre.

| Exterior | Interior | Drive systems | Assistance systems | Crafter panel van | Crafter Bodies & Conversions | Business Pack | Equipment | Model variants | Paint & upholstery | Infotainment & connectivity | Technical information | Price list | Accessories | Finance options | Finance, insurance, servicing & warranties |
|----------|----------|---------------|-----------------------|----------------------|---------------------------------|---------------|-----------|----------------|-----------------------|--------------------------------|--------------------------|------------|-------------|--------------------|---|
|----------|----------|---------------|-----------------------|----------------------|---------------------------------|---------------|-----------|----------------|-----------------------|--------------------------------|--------------------------|------------|-------------|--------------------|---|

Conv



Panel van options (continued)

Find a Tour Centre

| | | | | Startline | | Trendline | |
|--|---------|-----------|-------------------|-----------------------|-------------------|-----------------------|--|
| Comfort and convenience | PR Code | Van | Basic exc. VAT | Total RRP inc. VAT | Basic exc. VAT | Total RRP inc. VAT | |
| Grab handles on rear entry pillars. A vertical grab handle is installed on the D-pillars on the left and right-hand side of the load/passenger compartment. | 7C3 | Panel van | £30.00 | £36.00 | • | • | |
| Glovebox – illuminated with lockable lid. | 4Z3 | Panel van | • | • | • | • | |
| Heated washer nozzles (windscreen). | 9T1 | Panel van | £45.00 | £54.00 | £45.00 | £54.00 | |
| Overhead cab storage. Accessible from load compartment. | 7N4/QE4 | Panel van | £145.00 | £174.00 | £145.00 | £174.00 | |
| Overhead storage compartment with two 1-DIN slots and reading light. | QE4 | Panel van | £135.00 | £162.00 | £135.00 | £162.00 | |
| Driver assistance | | | | | | | |
| Adaptive Cruise Control (ACC). Manual engines only. | 8T7 | Panel van | - | - | £925.00 | £1,110.00 | |
| Adaptive Cruise Control (ACC). Automatic engines only. | 878 | Panel van | - | - | £925.00 | £1,110.00 | |
| Crosswind Assist. As part of the Electronic Stabilisation Programme (ESP), Crosswind Assist applies adaptive braking intervention when the vehicle encounters a strong crosswind. | KJ1 | Panel van | • | • | • | • | |
| Cruise control with speed limiter. | 8T6 | Panel van | £245.00 | £294.00 | • | • | |
| Driver alert system. | EM1 | Panel van | • | • | • | • | |
| Driver assistance pack A. Includes front and rear parking sensors with side protection. | 9X0 | Panel van | - | - | £875.00 | £1,050.00 | |
| Driver assistance pack B (with fixed towbar). Includes Trailer Assist, Park Assist and front and rear parking sensors with side protection. Available late 2020. | 9X3/1D1 | Panel van | _ | _ | £1,870.00 | £2,244.00 | |

• Standard – Not available O At no extra cost

Where additional equipment is required by chosen options, this will be at additional cost. See the relevant option for recommended pricing or consult your local authorised Van Centre.

| Exterior | Interior | Drive systems | Assistance systems | Crafter panel van | Crafter Bodies & Conversions | Business Pack | Equipment | Model variants | Paint & upholstery | Infotainment & connectivity | Technical information | Price list | Accessories | Finance options | Finance, insurance, servicing & warranties |
|----------|----------|---------------|-----------------------|----------------------|---------------------------------|---------------|-----------|----------------|-----------------------|--------------------------------|--------------------------|------------|-------------|--------------------|---|
|----------|----------|---------------|-----------------------|----------------------|---------------------------------|---------------|-----------|----------------|-----------------------|--------------------------------|--------------------------|------------|-------------|--------------------|---|

Conv



Panel van options (continued)

Find a Tour Centre

| | | | | Startline | | Trendline |
|---|---------|-----------|-------------------|-----------------------|-------------------|-----------------------|
| Driver assistance (continued) | PR Code | Van | Basic exc. VAT | Total RRP inc. VAT | Basic exc. VAT | Total RRP inc. VAT |
| Driver assistance pack B (with removable towbar). Includes Trailer Assist, Park Assist and front and rear parking sensors with side protection. | 9X3/1D2 | Panel van | _ | - | £2,020.00 | £2,424.00 |
| Driver assistance pack C. Includes Lane Keeping assist, Lane Change Assist with rear traffic alert. | 7Y9 | Panel van | _ | - | £640.00 | £768.00 |
| Driver assistance pack D. Includes Park Assist, front and rear parking sensors with side protection. Available late 2020. | 9X1 | Panel van | - | - | £1,045.00 | £1,254.00 |
| Front and rear parking sensors. See Business Pack offer. | 7X2 | Panel van | £555.00 | £666.00 | £555.00 | £666.00 |
| Front Assist including City Emergency Braking System. | 6K2/9S3 | Panel van | • | • | • | • |
| Front fog lights with cornering function. | 8WH | Panel van | - | - | £235.00 | £282.00 |
| Lane Keeping Assist. | 7Y4/9S3 | Panel van | - | - | £455.00 | £546.00 |
| LED headlights with separate LED daytime running lights. | 8IT | Panel van | £955.00 | £1,146.00 | £955.00 | £1,146.00 |
| Leather heated multi-function steering wheel. | 2ZW | Panel van | - | - | £285.00 | £342.00 |
| Lights & Vision pack A. Includes auto-dimming rear-view mirror, automatic headlights with daytime running lights and windscreen wiper and intermittent control with rain sensor. | ZA3 | Panel van | £230.00 | £276.00 | £230.00 | £276.00 |
| Lights & Vision pack B. Includes auto-dimming rear-view mirror, automatic headlights with daytime running lights, windscreen wiper and intermittent control with rain sensor and High Beam Assist. | ZLS | Panel van | £350.00 | £420.00 | £350.00 | £420.00 |
| Preparation for rear-view camera. | KA8 | Panel van | - | - | £35.00 | £42.00 |
| Rear-view camera. A reversing camera is installed above the third brake light at the rear of the vehicle. The system offers an overview of the traffic situation behind the vehicle and provides a clear view of areas that the driver would otherwise not be able to see. | KA1 | Panel van | - | - | £235.00 | £282.00 |
| Trailer Assist (with fixed towbar). Trailer Assist automatically manoeuvres the vehicle, if fitted with a trailer, during parallel and reverse parking. | 8A6/1D1 | Panel van | _ | - | £840.00 | £1,008.00 |
| Trailer Assist (with removable towbar). Trailer Assist automatically manoeuvres the vehicle, if fitted with a trailer, during parallel and reverse parking. | 8A6/1D2 | Panel van | _ | - | £985.00 | £1,182.00 |

• Standard – Not available O At no extra cost

Where additional equipment is required by chosen options, this will be at additional cost. See the relevant option for recommended pricing or consult your local authorised Van Centre.

| Exterior Interior Drive systems Assistance Crafter panel van Crafter Bodies & Business Pack Equipment Model variants Paint & Infotainment upholstery & connectivity | Technical information | Accessories Finance options | Finance, insurance, servicing & warranties |
|---|--------------------------|--------------------------------|---|
|---|--------------------------|--------------------------------|---|

ň

Conv



Panel van options (continued)

| | | | | Startline | | Trendline |
|---|-------------|------------------------|-------------------|-----------------------|-------------------|-----------------------|
| Body and chassis | PR Code | Van | Basic exc. VAT | Total RRP inc. VAT | Basic exc. VAT | Total RRP inc. VAT |
| Body-coloured bumpers. | 2JF | Panel van | £60.00 | £72.00 | £60.00 | £72.00 |
| Heated windows in rear wing doors. | 4HH | Panel van | £285.00 | £342.00 | £285.00 | £342.00 |
| Manual side sliding door driver's side. | 5R2 | Panel van | £595.00 | £714.00 | £595.00 | £714.00 |
| Manual side sliding door passenger's side. | 5Q2 | Panel van | • | • | • | • |
| Mudflaps – front and rear. | 6N2 | Panel van | £105.00 | £126.00 | £105.00 | £126.00 |
| Rear step in rear bumper full width including side marker lights. | QT4/8F1 | Panel van | £215.00 | £258.00 | £215.00 | £258.00 |
| Rear step in rear bumper half width including side marker lights (with fixed towbar). | QT9/1D1/8F1 | Panel van MWB | £820.00 | £984.00 | £820.00 | £984.00 |
| | QTHIDINIT | Panel van LWB/LWB Maxi | £725.00 | £870.00 | £725.00 | £870.00 |
| Rear step in rear bumper half width including side marker lights (with removable towbar). | QT9/1D2/8F1 | Panel van MWB | £965.00 | £1,158.00 | £965.00 | £1,158.00 |
| Real step in real bumper han width including side marker rights (with removable towbar). | QIAIIDZIOLI | Panel van LWB/LWB Maxi | £880.00 | £1,056.00 | £880.00 | £1,056.00 |
| Dear sten in very humner half width including side marker lights (with towher preparation) | | Panel van MWB | £710.00 | £852.00 | £710.00 | £852.00 |
| Rear step in rear bumper half width including side marker lights (with towbar preparation). | QT9/1D8/8F1 | Panel van LWB/LWB Maxi | £625.00 | £750.00 | £625.00 | £750.00 |
| Rear wash-wipe including rear wing doors with windows. | 4HS/ZHF | Panel van | £380.00 | £456.00 | £380.00 | £456.00 |
| Rear wing doors with 270° hinges. Standard on LWB Maxi. | 5V4 | Panel van | £265.00 | £318.00 | • | • |
| Rear wing doors with windows. | ZHF | Panel van | £140.00 | £168.00 | £140.00 | £168.00 |
| Rear wing doors without windows. | 3RD | Panel van | • | • | • | • |

• Standard – Not available O At no extra cost

Where additional equipment is required by chosen options, this will be at additional cost. See the relevant option for recommended pricing or consult your local authorised Van Centre.

| Exterior | Interior | Drive systems | Assistance systems | Crafter panel van | Crafter Bodies & Conversions | Business Pack | Equipment | Model variants | Paint & upholstery | Infotainment & connectivity | Technical information | Price list | Accessories | Finance options | Finance, insurance, servicing & warranties |
|----------|----------|---------------|-----------------------|----------------------|---------------------------------|---------------|-----------|----------------|-----------------------|--------------------------------|-----------------------|------------|-------------|--------------------|---|
| | | | | | | | | | | | | • • • • • | | | |



•

.

•

£264.00

Panel van options (continued)

| | | | | Startline | | Trendline |
|--|---------|-------------------------|-------------------|-----------------------|-------------------|-----------------------|
| Body and chassis (continued) | PR Code | Van | Basic exc. VAT | Total RRP inc. VAT | Basic exc. VAT | Total RRP inc. VAT |
| Roof – Iow. | 3R0 | Panel van MWB only | -£430.00 | -£516.00 | -£430.00 | -£516.00 |
| Roof – super high in white. | ZD3 | Panel van LWB only | £1,150.00 | £1,380.00 | £1,150.00 | £1,380.00 |
| Kool – super nigh in white. | 203 | Panel van LWB Maxi only | £1,200.00 | £1,440.00 | £1,200.00 | £1,440.00 |
| Roof – super high in body colour exterior only. | 2S2/ZD3 | Panel van LWB only | £1,600.00 | £1,920.00 | £1,600.00 | £1,920.00 |
| Root – super nigh in body colour exterior only. | 2521205 | Panel van LWB Maxi only | £1,810.00 | £2,172.00 | £1,810.00 | £2,172.00 |
| Roof rails (roof length channels for mounting rails). | YBA | Panel van | £265.00 | £318.00 | £265.00 | £318.00 |
| Roof rack – 3 moveable roof bars on the roof rail system (requires YBA roof rails). | YBB | Panel van | £345.00 | £414.00 | £345.00 | £414.00 |
| Side marker lights. Standard on LWB and LWB Maxi. | 8F1 | Panel van | £85.00 | £102.00 | £85.00 | £102.00 |
| Towbar – fixed. | 1D1 | Panel van | £600.00 | £720.00 | £600.00 | £720.00 |
| Towbar – preparation with bracket socket and cable. | 1D8 | Panel van | £495.00 | £594.00 | £495.00 | £594.00 |
| Towbar – preparation including wiring harness and control unit for trailer stabilisation. | 1D7 | Panel van | £205.00 | £246.00 | £205.00 | £246.00 |
| Wing mirrors – electrically heated and adjustable. | 6XN | Panel van | £110.00 | £132.00 | • | • |
| Without passenger's side sliding door including manual side sliding door driver's side with interlock. | 5Q0/5R1 | Panel van | £60.00 | £72.00 | £60.00 | £72.00 |
| Without passenger's side sliding door including manual side sliding door passenger's side. | 5Q0/5R2 | Panel van | 0 | 0 | 0 | 0 |
| Cargo area | | | | | | |
| Bulkhead – deleted. | ZTO | Panel van | 0 | 0 | 0 | 0 |
| Bulkhead – full height with lining without window. | 3CS/3W6 | Panel van | £210.00 | £252.00 | £210.00 | £252.00 |
| Bulkhead (steel) – full height without window. | 3CF | Panel van | • | • | • | • |
| All-weather rubber mats in cab. | YSA | Panel van | £55.00 | £66.00 | £55.00 | £66.00 |
| | | | 64.20.00 | 651/ 00 | | |

Panel van MWB £430.00 £516.00 5BD Floor covering, wooden. Panel van LWB £505.00 £606.00 Panel van LWB Maxi £580.00 £696.00 LED lights in load compartment. Includes four lights. 9CW Panel van £220.00 £264.00 £220.00

• Standard – Not available O At no extra cost

Where additional equipment is required by chosen options, this will be at additional cost. See the relevant option for recommended pricing or consult your local authorised Van Centre.



Panel van options (continued)

| | | | | Startline | | Trendline |
|---|---------|--------------------|-------------------|-----------------------|-------------------|-----------------------|
| Cargo area (continued) | PR Code | Van | Basic exc. VAT | Total RRP inc. VAT | Basic exc. VAT | Total RRP inc. VAT |
| Load lashing rings. | 6B1 | Panel van | • | • | • | • |
| Load lashing rings – deleted. | 6B0 | Panel van | 0 | 0 | 0 | 0 |
| | | Panel van MWB | £540.00 | £648.00 | £540.00 | £648.00 |
| Load side lining, plywood full height. The load/passenger compartment is fitted with plywood trim up to the roof on the side panels, the rear-wing doors and the load compartment sliding doors. | 5DU | Panel van LWB | £605.00 | £726.00 | £605.00 | £726.00 |
| | | Panel van LWB Maxi | £670.00 | £804.00 | £670.00 | £804.00 |
| Electrical | | | | | | |
| Smart tachograph – digital. Standard on CR50 models. | 9NI/4N7 | Panel van | £635.00 | £762.00 | £635.00 | £762.00 |
| Two 12V sockets in cab (in the dashboard). | EU1 | Panel van | • | • | • | • |
| Two 12V sockets in load/passenger compartment. | 7B3 | Panel van | £60.00 | £72.00 | £60.00 | £72.00 |
| Heating and ventilation | | | | | | |
| Climatic air conditioning in cab. See Business Pack offer. | ZK1 | Panel van | £1,495.00 | £1,794.00 | £1,495.00 | £1,794.00 |
| Windows | | | | | | |
| Heated windscreen. | 4GX | Panel van | - | - | £235.00 | £282.00 |

• Standard – Not available O At no extra cost

Where additional equipment is required by chosen options, this will be at additional cost. See the relevant option for recommended pricing or consult your local authorised Van Centre.

| Exterior | Interior | Drive systems | Assistance systems | Crafter panel van | Crafter Bodies & Conversions | Equipment | Model variants | Paint & upholstery | Infotainment & connectivity | Technical information | Price list | Accessories | Finance options | Finance, insurance, servicing & warranties |
|----------|----------|---------------|-----------------------|----------------------|---------------------------------|-----------|----------------|-----------------------|--------------------------------|-----------------------|------------|-------------|--------------------|---|
| | | | | | | | | | | | | | | |

Conv



Trondling

Startling

Panel van options (continued)

Find a Tour Centre

| | | | | Startline | | Irendline |
|---|-----------------|-----------|-------------------|-----------------------|-------------------|-----------------------|
| Safety and security | PR Code | Van | Basic exc. VAT | Total RRP inc. VAT | Basic exc. VAT | Total RRP inc. VAT |
| Airbag – driver's. | 4UC | Panel van | • | • | • | ٠ |
| Airbags – driver's and front passenger's airbag with front passenger's airbag deactivation. | 4UF | Panel van | £200.00 | £240.00 | £200.00 | £240.00 |
| Airbags – driver's side and curtain. | 4X6 | Panel van | £770.00 | £924.00 | £770.00 | £924.00 |
| Airbags – driver's and front passenger's side and curtain. | 4X3 | Panel van | £900.00 | £1,080.00 | £900.00 | £1,080.00 |
| Anti-theft alarm system – with interior monitoring, back-up horn and tow-away protection. Overhead storage compartment with two 1-DIN slots and reading light. | 7AQ/QE4 | Panel van | £670.00 | £804.00 | £670.00 | £804.00 |
| Anti-theft alarm system – with interior monitoring, back-up horn and tow-away protection. Overhead storage compartment with two 1-DIN slots and reading light. Also including SAFELOCK. | 4K3/7AQ/ QE4 | Panel van | £670.00 | £804.00 | £670.00 | £804.00 |
| Automatic Post-Collision Braking. Triggers braking after a collision, with the aim of preventing secondary collisions. | 1AS | Panel van | • | • | • | • |
| Two remote control folding keys. | 8QJ | Panel van | • | • | • | • |
| Four remote control folding keys. | 8QL | Panel van | £75.00 | £90.00 | £75.00 | £90.00 |
| Tyre pressure warning light. | 7K3 | Panel van | £330.00 | £396.00 | £330.00 | £396.00 |
| Business Pack | | | | | | |
| Anti-theft alarm system – with interior monitoring, back-up horn and tow-away protection. Overhead storage compartment with two 1-DIN slots and reading light. Climatic air conditioning in cab. Front and rear parking sensors. (Only compatible with a bulkhead). | W56 | Panel van | £1,320.00 | £1,584.00 | £1,320.00 | £1,584.00 |
| | | | | | | |

• Standard – Not available O At no extra cost

Where additional equipment is required by chosen options, this will be at additional cost. See the relevant option for recommended pricing or consult your local authorised Van Centre.

Volkswagen Commercial Vehicles may change RRPs at any time (this includes where there are government changes in regulation and/or legislation). There may be a delay to any RRP displaying correctly on our materials. Always obtain prices from your chosen authorised Van Centre.

Upgrade with the Business Pack.

You can drive away in an upgraded Volkswagen Crafter for less thanks to the Business Pack. Available on the Crafter Startline and Trendline panel van models, the discounted pack features front and rear parking sensors, air-conditioning, an alarm and an overhead storage compartment in the cab for as little as £1,320 +VAT. That's a saving for you and your business.



Exterior

Crafter Crafter Bodies panel van & Conversions Business Pack

Equipment

Model variants

Paint &

upholstery

Infotainment & connectivity

Technical Price list information

Accessories Finance options

Finance, insurance, servicing & warranties



Panel van converter options

| | | | | Startline | | Trendline |
|---|---------|-----------|-------------------|-----------------------|-------------------|-----------------------|
| Seating | PR Code | Van | Basic exc. VAT | Total RRP inc. VAT | Basic exc. VAT | Total RRP inc. VAT |
| Without passenger's seat. | 3TA | Panel van | -£205.00 | -£246.00 | - | - |
| Without passenger's seat but with low seat substructure. | 3TI | Panel van | -£155.00 | -£186.00 | - | - |
| Wheel and tyre accessories | | | | | | |
| 16" steel wheels. 6.5J x 16 with 1,050kg load in Black. | C1G | Panel van | 0 | 0 | 0 | 0 |
| Low rolling resistance tyres 235/65 R16 C115/113 R. | Q70 | Panel van | 0 | 0 | 0 | 0 |
| Comfort and convenience | | | | | | |
| Step illumination. Includes on/off control. | 9N2 | Panel van | £55.00 | £66.00 | £55.00 | £66.00 |
| Body and chassis | | | | | | |
| Driver door, reinforced (hinge). | 0D3 | Panel van | £60.00 | £72.00 | £60.00 | £72.00 |
| Fuel tank – 63 litre volume. | 0M3 | Panel van | 0 | 0 | 0 | 0 |
| Fuel tank – 75 litre volume. | ONO | Panel van | • | • | • | • |
| Front axle – heavy duty (2,200kg load). | VV8 | Panel van | £265.00 | £318.00 | £265.00 | £318.00 |
| Indicators – high level, rear only. | 9H1 | Panel van | £135.00 | £162.00 | £135.00 | £162.00 |
| Rotating emergency light preparation. | 9LX | Panel van | £40.00 | £48.00 | £40.00 | £48.00 |
| Run lock. The run lock system allows the engine to keep running even though the key has been taken out of the ignition. | 7U4 | Panel van | £540.00 | £648.00 | £540.00 | £648.00 |
| Suspension and shock absorbers, uprated heavy-duty stabilisers. | 2MG | Panel van | £280.00 | £336.00 | £280.00 | £336.00 |
| Cargo area | | | | | | |
| Roof lining – in cab and load/passenger compartment, a moulded fibrous fleece interior roof lining. Only in combination with certain rear window configurations. | 5CE | Panel van | £600.00 | £720.00 | £600.00 | £720.00 |
| Without floor covering in load/passenger compartment. | 5BA | Panel van | • | • | -£200.00 | -£240.00 |

• Standard – Not available O At no extra cost

Where additional equipment is required by chosen options, this will be at additional cost. See the relevant option for recommended pricing or consult your local authorised Van Centre.

| Exterior | Interior | Drive systems | Assistance systems | Crafter panel van | Crafter Bodies & Conversions | | Equipment | Model variants | Paint & upholstery | Infotainment & connectivity | Technical information | Price list | Accessories | Finance options | Finance, insurance, servicing & warranties |
|----------|----------|---------------|-----------------------|----------------------|---------------------------------|--|-----------|----------------|-----------------------|--------------------------------|--------------------------|------------|-------------|--------------------|---|
|----------|----------|---------------|-----------------------|----------------------|---------------------------------|--|-----------|----------------|-----------------------|--------------------------------|--------------------------|------------|-------------|--------------------|---|



Panel van converter options (continued)

| | | | | Startline | | Trendline |
|---|---------|-----------|-------------------|-----------------------|-------------------|-----------------------|
| Electrical | PR Code | Van | Basic exc. VAT | Total RRP inc. VAT | Basic exc. VAT | Total RRP inc. VAT |
| AGM battery (95Ah, 520A) and stronger generator 180A. | NY4 | Panel van | £295.00 | £354.00 | £295.00 | £354.00 |
| Acoustic warning signal when reverse gear is engaged, can be deactivated. | IL2 | Panel van | £260.00 | £312.00 | £260.00 | £312.00 |
| Battery – uprated 110Ah. | NY2 | Panel van | £45.00 | £54.00 | £45.00 | £54.00 |
| Deep-cycle AGM starter battery (92Ah, 520A). This option removes KFG preparation from the vehicle. | NY5 | Panel van | £100.00 | £120.00 | £100.00 | £120.00 |
| DPF regeneration switch. Only in combination with Terminal block CFCU IS2, IS3, IS4, IS6, IS7 or IS8. | 9HC | Panel van | £205.00 | £246.00 | £205.00 | £246.00 |
| Second battery with cut-off relay 92Ah 520A. | 8FB | Panel van | £325.00 | £390.00 | £325.00 | £390.00 |
| Second AGM battery with cut-off relay 95Ah 450A. | 8FD | Panel van | £325.00 | £390.00 | £325.00 | £390.00 |
| Second AGM battery with cut-off relay 92Ah 520A. | 8FE | Panel van | £370.00 | £444.00 | £370.00 | £444.00 |
| Second AGM battery with cut-off relay and battery monitoring 92Ah 520A. | 8FK | Panel van | £370.00 | £444.00 | £370.00 | £444.00 |
| Terminal block. | IS1 | Panel van | £80.00 | £96.00 | £80.00 | £96.00 |
| Terminal block and preparation for function control module 1 with body builder ABH programming. | IS2 | Panel van | £370.00 | £444.00 | £370.00 | £444.00 |
| Terminal block and preparation for function control module 1 with telematics preparation and body builder ABH programming. | IS3 | Panel van | £600.00 | £720.00 | £600.00 | £720.00 |
| Terminal block and preparation for function control module 2 with body builder ABH programming. | IS7 | Panel van | £395.00 | £474.00 | £395.00 | £474.00 |
| Terminal block and preparation for function control module 2 with telematics preparation and body builder ABH programming. Customer specific function control module (KFG Mid) WLAN, USB and Bluetooth [®] . | 158 | Panel van | £640.00 | £768.00 | £640.00 | £768.00 |
| 12V sockets – two in front. | EU1 | Panel van | • | • | ٠ | • |
| Heating and ventilation | | | | | | |
| Water auxiliary heater. With programmable parking heater and remote control. | 7VL | Panel van | £960.00 | £1,152.00 | £960.00 | £1,152.00 |

• Standard – Not available O At no extra cost

Where additional equipment is required by chosen options, this will be at additional cost. See the relevant option for recommended pricing or consult your local authorised Van Centre.

| Exterior Interior Drive systems Assistance Crafter Crafter Bodies Business Pack Equipment Model variants Paint & upholstery Infotainment Technical Price list Accessories Finance Finance, options information V Systems panel van & Conversions Equipment Model variants Paint & upholstery & connectivity information options insurance, servicing & |
|--|
|--|



Panel van converter options (continued)

| | | | | Startline | | Trendline |
|--|---------|-----------|-------------------|-----------------------|-------------------|-----------------------|
| Safety and security | PR Code | Van | Basic exc. VAT | Total RRP inc. VAT | Basic exc. VAT | Total RRP inc. VAT |
| Speed limiter – 62mph. | 7H2 | Panel van | £105.00 | £126.00 | £105.00 | £126.00 |
| Speed limiter – 74mph. | 7H3 | Panel van | £105.00 | £126.00 | £105.00 | £126.00 |
| Heating and ventilation | | | | | | |
| Side window – fixed in passenger compartment centre passenger side. | 6VH | Panel van | £145.00 | £174.00 | £145.00 | £174.00 |
| Side window – fixed in passenger compartment centre driver side. | 6WH | Panel van | £145.00 | £174.00 | £145.00 | £174.00 |
| Side window – fixed in passenger compartment front passenger side. | 4DE | Panel van | £145.00 | £174.00 | £145.00 | £174.00 |
| Side window – fixed in passenger compartment front driver side. | 4EE | Panel van | £145.00 | £174.00 | £145.00 | £174.00 |
| Side window – fixed in passenger compartment rear passenger side. | 4FH | Panel van | £145.00 | £174.00 | £145.00 | £174.00 |
| Side window – fixed in passenger compartment rear driver side. | 4JH | Panel van | £145.00 | £174.00 | £145.00 | £174.00 |
| Side window – sliding in passenger compartment front passenger side. | 4DM | Panel van | £330.00 | £396.00 | £330.00 | £396.00 |
| Side window – sliding in passenger compartment front driver side. | 4EM | Panel van | £330.00 | £396.00 | £325.00 | £390.00 |

• Standard – Not available O At no extra cost

Where additional equipment is required by chosen options, this will be at additional cost. See the relevant option for recommended pricing or consult your local authorised Van Centre.

| ExteriorInteriorDrive systemsAssistance systemsCrafter panel vanCrafter Bodies & ConversionsBusiness PackEquipmentModel variants | Paint & upholsteryInfotainment & connectivityTechnical informationPrice listAccessoriesFinance optionsFinance, insurance, servicing & warranties |
|---|---|
|---|---|

Accessories 100% safety and security. 100% Volkswagen.

Test drive

Add extra security, protection and practicality to your new Crafter, while still keeping it 100% Volkswagen. Our range of rugged and long-lasting Accessories are a perfect match for fit and allow you to truly customise your vehicle. Whether you want added technology or need extra flexibility with a sturdy towbar, there's something in our Accessories range for you. And remember, most Accessories include a two-year warranty for added peace-of-mind.





Illustrations may include options at extra charge. Please contact your local Volkswagen Commercial Vehicles Van Centre for details of the standard equipment and optional extras available.





Want to discover more? Pop into your nearest Van Centre or call **0800 717 131.**

Exterior

Interior

Drive systems Assistance systems

Crafter panel van **Crafter Bodies Business Pack** & Conversions

Equipment Model variants

Paint & upholstery

Infotainment Technical & connectivity information Price list

Accessories

Finance

options

Finance. insurance, servicing & warranties

Finance made simple

As dedicated to finance as we are to your new Crafter panel van

Learn more about our range of finance products to find a finance package that suits your budget.

Alternatively, 'Click on' the Offers & Finance button above to find out more about our latest offers to help your business thrive.



Hire Purchase

Make all the regular monthly payments. At the end the vehicles is yours.



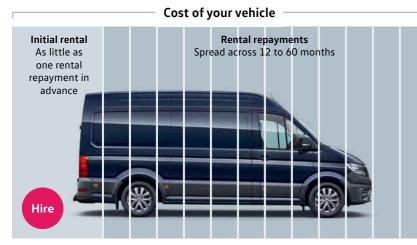
Lease Purchase

Make lower monthly payments by deferring an amount until the end. Once paid the vehicle is yours.



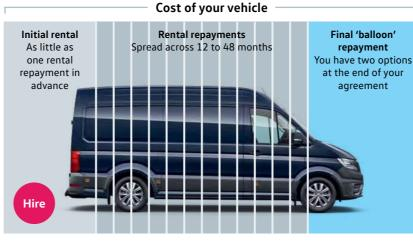
Contract Hire

Pay fixed monthly rentals to hire the vehicle. Look after it so at the end you can return it hassle free.



Finance Lease (full pay out)

Pay monthly rentals to hire the vehicle. At the end you have two options. Sell the vehicle and receive a percentage of the sale proceeds. Or retain the use of your vehicle by paying a reduced annual rental.



Finance Lease (balloon repayment)

Pay monthly rentals to hire the vehicle. At the end you have two options. Sell the vehicle to settle the outstanding amount and receive any excess sale proceeds. Or pay the 'balloon' payment and retain the use of your vehicle by paying a reduced annual rental.

Illustrations include options at extra charge. Please contact your local Volkswagen Commercial Vehicles Van Centre for details of the standard equipment and optional extras applicable in your country.

Finance subject to status. Available to 18s and over in the UK only. Terms and Conditions apply. Volkswagen Commercial Vehicle Financial Services



Finance, insurance, servicing and warranties

Finance and insurance.¹

When it comes to paying for your van, we've got options including Contract Hire and Finance Lease, or Hire Purchase. We can also offer you competitive insurance with lots of features and benefits as standard.

A choice of packages.²

Whether you prefer to lease your vehicles, with none of the concerns of ownership and the freedom to change models easily, or purchase outright to own the vehicle that's perfect for your business, we're here to help you consider your options.

You can go flexible, by choosing a payment plan that suits your finances, with options to reduce your monthly costs and your repayment period. Or choose a fixed monthly price that allows you to budget confidently for the longer term.

You can even include your road tax and servicing costs to arrive at one simple, all-inclusive payment. For more information, pick up a finance brochure, or ask at your Van Centre.

Volkswagen Commercial Vehicle Van Insurance.³

Complimentary Drive Away Insurance

Every new and used Volkswagen Commercial Vehicle comes with five days' complimentary Drive Away Insurance, so you can enjoy your new vehicle from day one. We will also provide you with a quote, giving you the option to purchase annual cover, so you can enjoy the same peace-of-mind for a further twelve months. Please speak to your local Volkswagen Van Centre for further details.

Subject to eligibility. Five days' Drive Away Insurance cannot be used in conjunction with any other insurance offer.

Annual Insurance

Comprehensive van insurance, designed specifically for Volkswagen Commercial Vehicles, to offer you maximum convenience with minimum hassle – just as you'd expect.

If you take out a new Volkswagen Commercial Vehicle Van Insurance policy you will receive the following benefits at no additional cost:

- All repairs are carried out by Volkswagen Commercial Vehicles' Trained Technicians in Volkswagen Commercial Vehicles' Authorised Repairers
- Genuine parts and accessories (excludes windscreen claims)
- Courtesy van while yours is being repaired
- Cover for the full cost of repairs to chips or other small damage to your windscreen
- Up to 90 days' foreign travel cover, when using your van abroad
- Up to £250 cover for personal belongings that are lost or damaged following an accident, fire or theft

For more information or to get a quote, call us on: 0345 877 6355

We're available Monday to Friday 9am-6pm.

Alternatively, visit: www.insurewithvwcv.co.uk

Volkswagen Commercial Vehicle GAP Insurance.⁴

If your Volkswagen Commercial Vehicle is written off, your motor insurer will usually settle your claim based on the current market value of your vehicle. This could be substantially less than the original value of your vehicle.

Volkswagen Commercial Vehicle GAP (also known as 'Guaranteed Asset Protection') Insurance helps to bridge the payment gap to get you back in a new Volkswagen Commercial Vehicle. Whether you purchase, finance, lease or hire your vehicle, Volkswagen Commercial Vehicle GAP Insurance is available and can be arranged up to 60 days after you have collected your new or used vehicle.

For more information about Volkswagen Commercial Vehicle GAP Insurance, visit: www.insurewithvwcv.co.uk/gap-insurance

Servicing and support.

We're here to keep your business moving, with our range of three award-winning⁵ servicing and maintenance options, as well as free Roadside Assistance. Some exclusions apply. For more detail, please visit: www.volkswagen-vans.co.uk/aftersales

Fixed cost maintenance.

This option is available for vehicles that are less than twelve months old and have covered less than 10,000 miles. It makes budgeting easier by splitting the cost of servicing into fixed monthly payments – whether you want Service only; Service and Maintenance; or Service, Maintenance and Tyres.

Fixed price servicing.6

If you can pay for more than one service upfront, we'll help by reducing your costs. Buy two upfront and you'll receive one interim and one full service at a discounted rate. Buy four and you'll receive two interim and two full services, with your next MOT also included. You can also spread the cost with monthly payments, helping you budget⁷.

Pay on demand.

If you're looking for freedom and flexibility with your servicing, it's good to know we're ready when you are. So with our third option, you can choose to pay for your services as and when you need them, with our National Service Pricing. Ask your Van Centre for an up-to-date pricing guide.

Roadside Assistance.

We understand the need to keep you mobile. That's why all new vans come with three-year, unlimited mileage roadside cover. Should the unexpected happen, one call gets you straight through to a team trained to help you through any breakdown or accident. Supporting you every day will be a team of vehicle technicians, fully-trained by Volkswagen and carrying the latest diagnostic equipment, specialist tools and parts.

Assistance benefits include:

- Assistance at home, by the roadside or place of work.
- Recovery to your preferred location.
- Onward travel, for you and your cargo.
- Cover 24 hours a day, 365 days a year.
- Free cover for three years (on new vehicles).
- Unlimited mileage.
- European cover.
- Option to extend cover beyond three years.

Warranties.

You can count on us long after you purchase your new Crafter panel van, thanks to its comprehensive three-year unlimited mileage warranty. You choose Volkswagen because your business depends on it, year in, year out. While your new Crafter panel van is under warranty, we'll fix any defect in manufacture or workmanship free of charge, even if you purchase and service the vehicle at different Van Centres. Some exclusions apply and the vehicle must be cared for using the guidance in your owner's manual.

For more detail, please visit www.volkswagen-vans.co.uk/aftersales.

Extended warranty.

You can also extend your warranty beyond the standard warranty period, choosing either Comprehensive or Major Component cover, as a one-off or monthly payment.

For more detail of cover levels, along with terms and conditions, please visit **www.volkswagencvwarranty.co.uk** where you'll also be able to obtain a quote and purchase an extended warranty.

Paint and body warranty.

Your new Crafter panel van's exterior paintwork is covered against manufacturing defects for a period of three years, while its body sections and panels are covered against rusting through from the inside for twelve years. Some exclusions apply and the vehicle must be cared for using the guidance in your owner's manual.

 Volkswagen Commercial Vehicles Insurance and Volkswagen Commercial Vehicle Financial Services are trading names of Volkswagen Financial Services (UK) Limited, Brunswick Court, Yeomans Drive, Blakelands, Milton Keynes MK14 5LR, which is authorised and regulated by the Financial Conduct Authority (FCA). Registered in England and Wales number: 2835230. Volkswagen Financial Services (UK) Limited financial services register number is 311988.
 An offer of finance depends on certain conditions. Finance subject to status. Available to 18s and over. Terms and conditions apply. Volkswagen Commercial Vehicle Financial Services.

- 3 Volkswagen Commercial Vehicle Insurance is arranged by U K Insurance Business Solutions Limited and is underwritten by U K Insurance Limited. Calls may be recorded. Volkswagen Commercial Vehicle Financial Services is a trading name of Volkswagen Financial Services (UK) Limited ('VWFS UK'). Registered office: Brunswick Court, Yeomans Drive, Blakelands, Milton Keynes MK14 5LR. Volkswagen Insurance Service (Great Britain) Limited is an appointed representative of VWFS UK. VWFS UK is authorised and regulated by the Financial Conduct Authority. VWFS UK and U K Insurance Limited are not part of the same corporate group.
- 4 Volkswagen Commercial Vehicle GAP Insurance is administered by Abraxas Insurance Administration Services and underwritten by MAPFRE Asistencia Compañia Internacional de Seguros y Reaseguros, S.A. ('MAPFRE'). VWFS UK is not part of the same corporate group as MAPFRE and Abraxas Insurance Administration Services Limited. 5 Business Vans Awards 2014 and 2015: Best Service Package for Van Owners.

6 Class 4 MOT only. This option is available to all new and used vehicles up to seven years old with no mileage restrictions.
 7 Pay monthly option eligible on vehicles with under 200,000 miles at point of activation.

Price list

ior Drive systems

Interior

Assistance Crafter systems panel van Business Pack Equipment

Crafter Bodies

& Conversions

Model variants

upholstery & connectivity

Infotainment

Technical

information

Paint &

Accessories

Finance

options

insurance, servicing & warranties

Finance

names of Volkswagen Fi MK14 5LR, which is aut Wales number: 2835230 2 An offer of finance dene



The Crafter panel van

This brochure supersedes all previous publications. Issue: 1 March 2021 www.volkswagen-vans.co.uk

> Please note: Screen technology does not allow exact reproduction of the paint and upholstery colours. Some of the vehicles shown are European specification and may be fitted with optional equipment or accessories that are available at extra cost, or do not reflect current specification. All data and specifications are in accordance with information available at the time of publication and are subject to change without notice. Vehicles not currently in UK stock and customer order vehicles may take a number of weeks for delivery. Certain combinations of vehicle specifications and factory-fitted options are not compatible and therefore all orders received are subject to confirmation. Models, factory fitted-options and paint and upholstery options are subject to availability. Please check details and availability with an authorised Volkswagen Van Centre at the time of ordering.

